UNIT CLOSED CIRCUIT COOLER

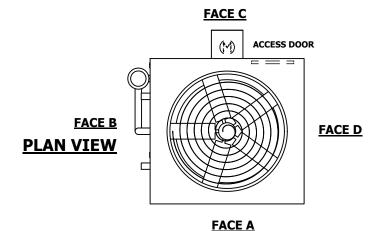
MODEL # ATWB 9-5J9 SCALE NTS

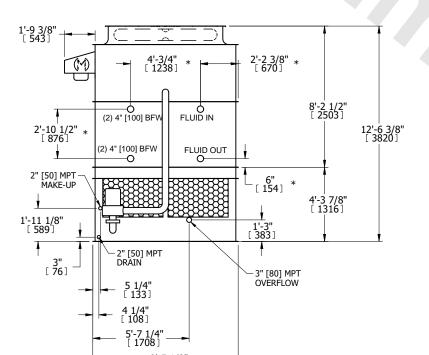
EVAPCO, INC. Evapeo

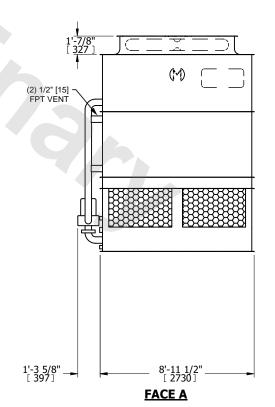
DWG. # WB3090910-DRC-ST REV. SERIAL # DATE 8/26/2025

NOTES:

- 1. (M)- FAN MOTOR LOCATION
- 2. HEAVIEST SECTION IS UPPER SECTION
- 3. MPT DENOTES MALE PIPE THREAD
 FPT DENOTES FEMALE PIPE THREAD
 BFW DENOTES BEVELED FOR WELDING
 GVD DENOTES GROOVED
 FLG DENOTES FLANGE
 PE DENOTES PLAIN END
- 4. +UNIT WEIGHT DOES NOT INCLUDE ACCESSORIES (SEE ACCESSORY DRAWINGS)
- 5. MAKE-UP WATER PRESSURE 20 psi MIN [137 kPa], 50 psi MAX [344 kPa]
- 6. *-APPROXIMATE DIMENSIONS DO NOT USE FOR PRE-FABRICATION OF CONNECTING PIPING
- 7. 3/4" [19mm] DIA. MOUNTING HOLES. REFER TO RECOMMENDED STEEL SUPPORT DRAWING.
- 8. DIMENSIONS LISTED AS FOLLOWS: ENGLISH FT-IN METRIC [mm]







SHIPPING WEIGHT 10590 lbs+ [4805] kg+ OPERATING WEIGHT

FACE B

15410 lbs+ [6990] kg+

HEAVIEST SECTION WEIGHT

9150 lbs+ [4155] kg+

NO. OF SHIPPING SECTIONS

DRAWN BY: