UNIT	CLOSED CIRCUIT COOLER	
MODEL #	ATWB 12-7M14	SCALE NTS

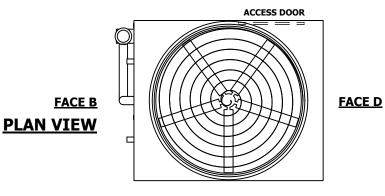




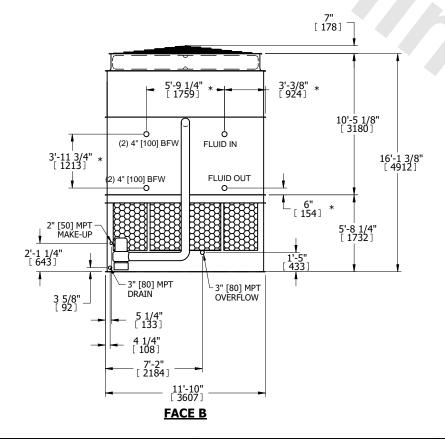
DWG. # REV. WB3121414-DRC-ST DATE 9/16/2025 SERIAL #

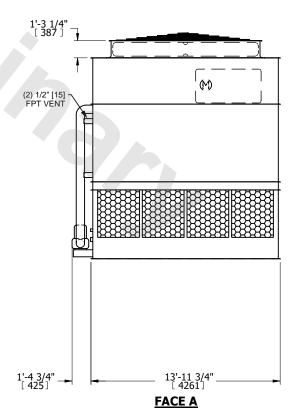
- 1. (M)- FAN MOTOR LOCATION
- 2. HEAVIEST SECTION IS UPPER SECTION
- 3. MPT DENOTES MALE PIPE THREAD FPT DENOTES FEMALE PIPE THREAD BFW DENOTES BEVELED FOR WELDING **GVD DENOTES GROOVED** FLG DENOTES FLANGE PE DENOTES PLAIN END
- 4. +UNIT WEIGHT DOES NOT INCLUDE ACCESSORIES (SEE ACCESSORY DRAWINGS)
- 5. MAKE-UP WATER PRESSURE 20 psi MIN [137 kPa], 50 psi MAX [344 kPa]
- 6. \*-APPROXIMATE DIMENSIONS DO NOT USE FOR PRE-FABRICATION OF CONNECTING
- 7. 3/4" [19mm] DIA. MOUNTING HOLES. REFER TO RECOMMENDED STEEL SUPPORT DRAWING.
- 8. DIMENSIONS LISTED AS FOLLOWS: **ENGLISH FT-IN** METRIC [mm]

## FACE C



**FACE A** 





**SHIPPING** 27540 lbs+ [12495] kg+ WEIGHT

OPERATING WEIGHT

41460 lbs+ [18810] kg+

HEAVIEST SECTION WEIGHT

24480 lbs+ [11105] kg+

NO. OF SHIPPING SECTIONS

DRAWN BY: SLR