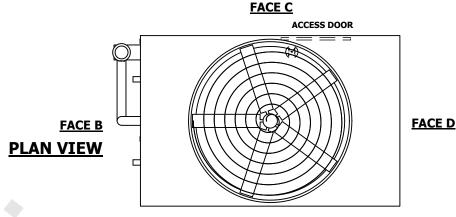
UNIT	CLOSED CIRCUIT COOLER		
MODEL #	ATWB 12-3L18	SCALE NTS	
2. ĤÉAVI	AN MOTOR LOCATION EST SECTION IS UPPER ENOTES MALE PIPE THR		•

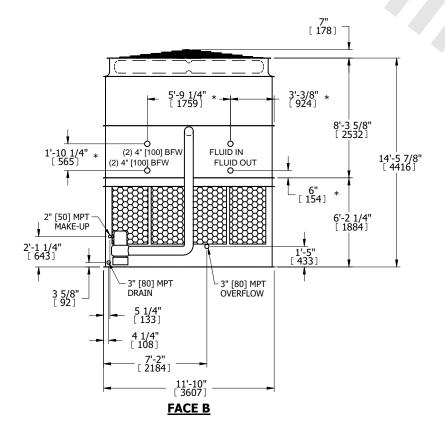


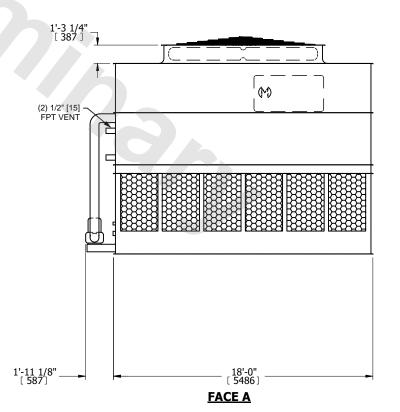
DWG. # WB3121806-DRC-ST REV. SERIAL # DATE 9/9/2025

- 3. MPT DENOTES MALE PIPE THREAD
 FPT DENOTES FEMALE PIPE THREAD
 BFW DENOTES BEVELED FOR WELDING
 GVD DENOTES GROOVED
 FLG DENOTES FLANGE
 PE DENOTES PLAIN END
- 4. +UNIT WEIGHT DOES NOT INCLUDE ACCESSORIES (SEE ACCESSORY DRAWINGS)
- 5. MAKE-UP WATER PRESSURE 20 psi MIN [137 kPa], 50 psi MAX [344 kPa]
- 6. *-APPROXIMATE DIMENSIONS DO NOT USE FOR PRE-FABRICATION OF CONNECTING PIPING
- 7. 3/4" [19mm] DIA. MOUNTING HOLES. REFER TO RECOMMENDED STEEL SUPPORT DRAWING.
- 8. DIMENSIONS LISTED AS FOLLOWS: ENGLISH FT-IN METRIC [mm]



FACE A





SHIPPING WEIGHT 20290 lbs+ [9205] kg+ OPERATING WEIGHT 33230 lbs+ [15075] kg+ HEAVIEST SECTION WEIGHT 16370 lbs+ [7430] kg+ NO. OF SHIPPING SECTIONS 2 DRAWN BY: SLR