UNIT	CLOSED CIRCUIT COOLER	
MODEL #	ATWB 12-4K18	SCALE NTS

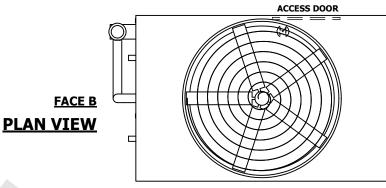


DWG. # WB3121808-DRC-ST REV. SERIAL # DATE 9/11/2025

## NOTES:

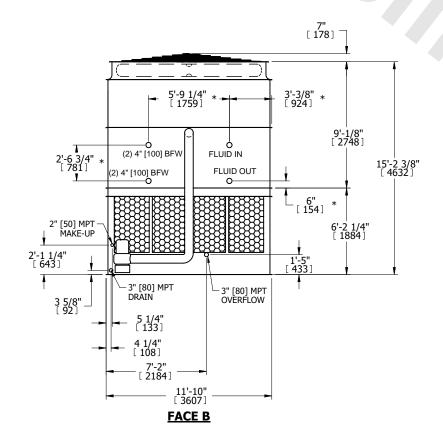
- 1. (M)- FAN MOTOR LOCATION
- 2. HEAVIEST SECTION IS UPPER SECTION
- 3. MPT DENOTES MALE PIPE THREAD
  FPT DENOTES FEMALE PIPE THREAD
  BFW DENOTES BEVELED FOR WELDING
  GVD DENOTES GROOVED
  FLG DENOTES FLANGE
  PE DENOTES PLAIN END
- 4. +UNIT WEIGHT DOES NOT INCLUDE ACCESSORIES (SEE ACCESSORY DRAWINGS)
- 5. MAKE-UP WATER PRESSURE 20 psi MIN [137 kPa], 50 psi MAX [344 kPa]
- 6. \*-APPROXIMATE DIMENSIONS DO NOT USE FOR PRE-FABRICATION OF CONNECTING PIPING
- 7. 3/4" [19mm] DIA. MOUNTING HOLES. REFER TO RECOMMENDED STEEL SUPPORT DRAWING.
- 8. DIMENSIONS LISTED AS FOLLOWS: ENGLISH FT-IN METRIC [mm]

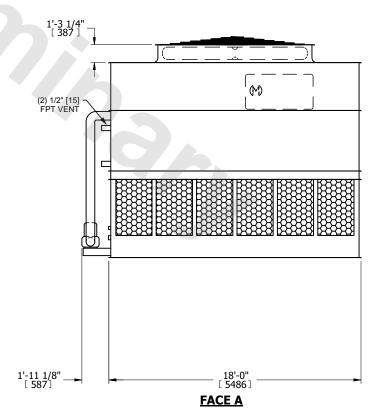
## FACE C



FACE D

## **FACE A**





SHIPPING WEIGHT

23690 lbs+ [10750] kg+

OPERATING WEIGHT

37860 lbs+ [17175] kg+

HEAVIEST SECTION WEIGHT

19770 lbs+ [8970] kg+

NO. OF SHIPPING SECTIONS

DRAWN BY: SLR