UNIT	CLOSED CIRCUIT COOLER	
MODEL #	ATWB 24-4L36	SCALE NTS

## EVAPCO, INC. Evapco

HEAVIEST SECTION

WEIGHT

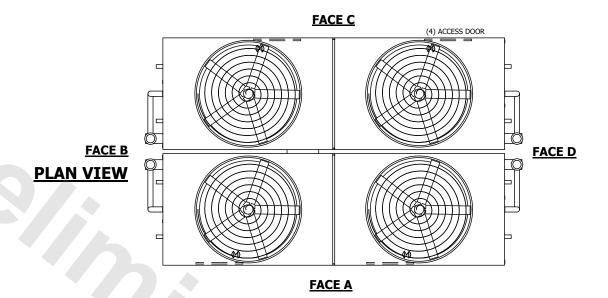
DWG. # WB3243608-DRC-ST REV. SERIAL # DATE 9/13/2025

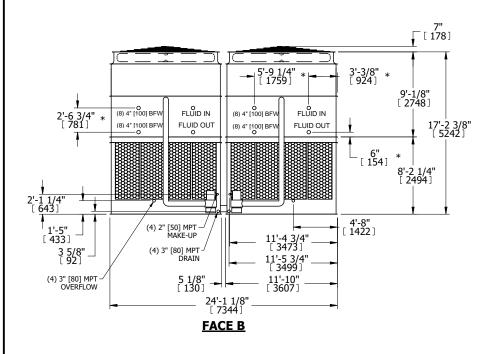
## NOTES:

**SHIPPING** 

WEIGHT

- 1. (M)- FAN MOTOR LOCATION
- 2. HÉAVIEST SECTION IS UPPER SECTION
- 3. MPT DENOTES MALE PIPE THREAD FPT DENOTES FEMALE PIPE THREAD BFW DENOTES BEVELED FOR WELDING GVD DENOTES GROOVED FLG DENOTES FLANGE PE DENOTES PLAIN END
- 4. +UNIT WEIGHT DOES NOT INCLUDE ACCESSORIES (SEE ACCESSORY DRAWINGS)
- 5. MAKE-UP WATER PRESSURE 20 psi MIN [137 kPa], 50 psi MAX [344 kPa]
- 6. \*-APPROXIMATE DIMENSIONS DO NOT USE FOR PRE-FABRICATION OF CONNECTING PIPING
- 7. 3/4" [19mm] DIA. MOUNTING HOLES. REFER TO RECOMMENDED STEEL SUPPORT DRAWING.
- 8. DIMENSIONS LISTED AS FOLLOWS: ENGLISH FT-IN METRIC [mm]



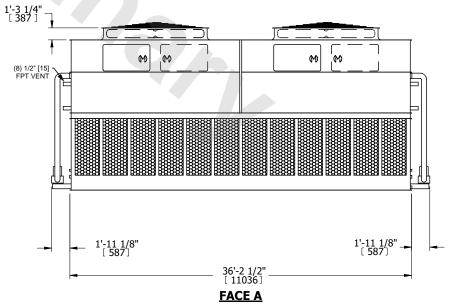


95480 lbs+ [43310] kg+

**OPERATING** 

WEIGHT

152360 lbs+ [69110] kg+



19800 lbs+ [8985] kg+

NO. OF SHIPPING SECTIONS

DRAWN BY: