UNIT **CLOSED CIRCUIT COOLER** MODEL # NTS ATWB 10-3K12

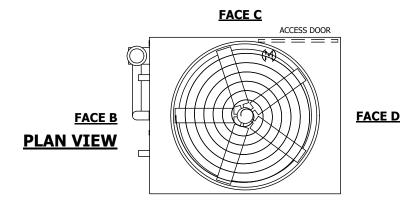
EVAPCO, INC. Evapeo



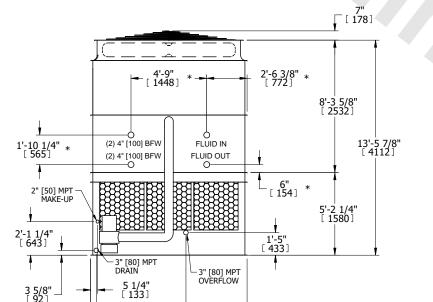
DWG. # REV. WB3TM1206-DRC-ST DATE 8/24/2025 SERIAL #

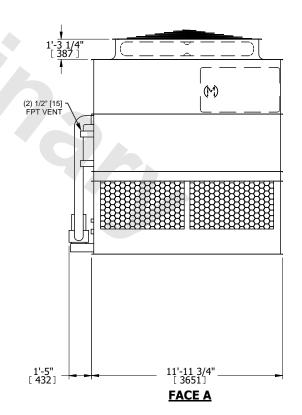
## NOTES:

- 1. (M)- FAN MOTOR LOCATION
- 2. HEAVIEST SECTION IS UPPER SECTION
- 3. MPT DENOTES MALE PIPE THREAD FPT DENOTES FEMALE PIPE THREAD BFW DENOTES BEVELED FOR WELDING **GVD DENOTES GROOVED** FLG DENOTES FLANGE PE DENOTES PLAIN END
- 4. +UNIT WEIGHT DOES NOT INCLUDE ACCESSORIES (SEE ACCESSORY DRAWINGS)
- 5. MAKE-UP WATER PRESSURE 20 psi MIN [137 kPa], 50 psi MAX [344 kPa]
- 6. \*-APPROXIMATE DIMENSIONS DO NOT USE FOR PRE-FABRICATION OF CONNECTING
- 7. 3/4" [19mm] DIA. MOUNTING HOLES. REFER TO RECOMMENDED STEEL SUPPORT DRAWING.
- 8. DIMENSIONS LISTED AS FOLLOWS: **ENGLISH FT-IN** METRIC [mm]



**FACE A** 





**SHIPPING OPERATING** HEAVIEST SECTION 12580 lbs+ [5710] kg+ 20090 lbs+ [9115] kg+ WEIGHT WEIGHT WEIGHT

**FACE** B

10030 lbs+ [4550] kg+

NO. OF SHIPPING SECTIONS

DRAWN BY: SLR