UNIT	CLOSED CIRCUIT COOLER	
MODEL #	ATWB 10-6J18	SCALE NTS

EVAPCO, INC. Evapco

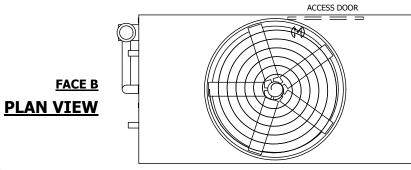


DWG. # REV. WB3TM1812-DRC-ST DATE 8/28/2025 SERIAL #

- 1. (M)- FAN MOTOR LOCATION
- 2. HEAVIEST SECTION IS UPPER SECTION
- 3. MPT DENOTES MALE PIPE THREAD FPT DENOTES FEMALE PIPE THREAD BFW DENOTES BEVELED FOR WELDING **GVD DENOTES GROOVED** FLG DENOTES FLANGE PE DENOTES PLAIN END
- 4. +UNIT WEIGHT DOES NOT INCLUDE ACCESSORIES (SEE ACCESSORY DRAWINGS)
- 5. MAKE-UP WATER PRESSURE 20 psi MIN [137 kPa], 50 psi MAX [344 kPa]
- 6. \*-APPROXIMATE DIMENSIONS DO NOT USE FOR PRE-FABRICATION OF CONNECTING
- 7. 3/4" [19mm] DIA. MOUNTING HOLES. REFER TO RECOMMENDED STEEL SUPPORT DRAWING.
- 8. DIMENSIONS LISTED AS FOLLOWS:

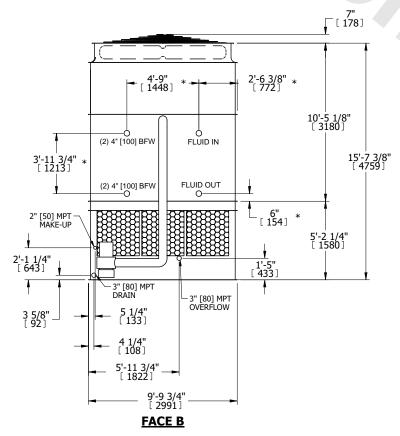
**ENGLISH FT-IN** METRIC [mm]

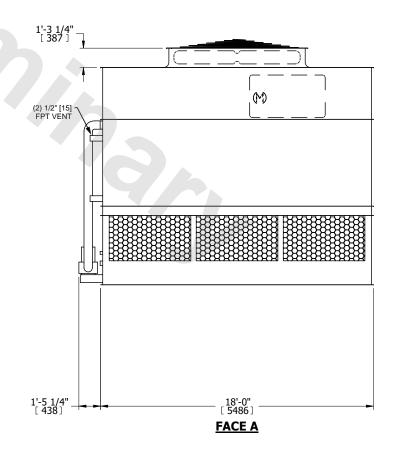
## **FACE C**



**FACE D** 

**FACE A** 





**SHIPPING** 26120 lbs+ [11850] kg+ WEIGHT

OPERATING WEIGHT

40380 lbs+ [18320] kg+

HEAVIEST SECTION WEIGHT

22470 lbs+ [10195] kg+

NO. OF SHIPPING SECTIONS

DRAWN BY: SLR