UNIT	CLOSED CIRCUIT	COOLER
MODEL #	ATWB 20-4I36	SCALE NTS

EVAPCO, INC. Evapco

HEAVIEST SECTION

WEIGHT

DWG. # WB36M3608-DRC-ST REV. SERIAL # DATE 7/10/2025

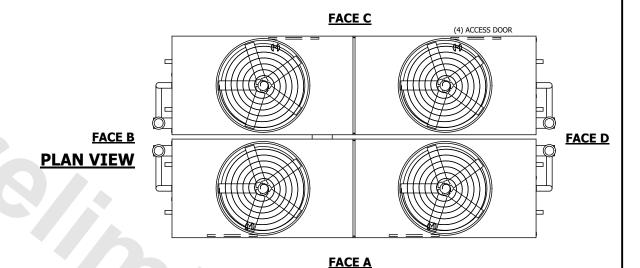
DRAWN BY:

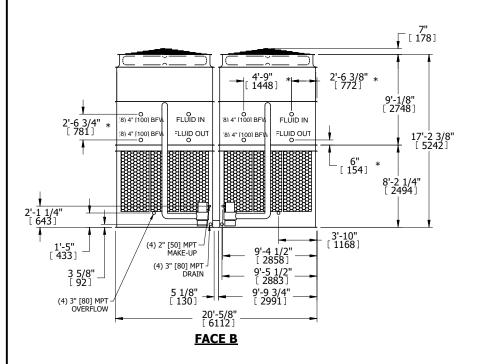
## NOTES:

**SHIPPING** 

WEIGHT

- 1. (M)- FAN MOTOR LOCATION
- 2. HÉAVIEST SECTION IS UPPER SECTION
- 3. MPT DENOTES MALE PIPE THREAD
  FPT DENOTES FEMALE PIPE THREAD
  BFW DENOTES BEVELED FOR WELDING
  GVD DENOTES GROOVED
  FLG DENOTES FLANGE
  PE DENOTES PLAIN END
- 4. +UNIT WEIGHT DOES NOT INCLUDE ACCESSORIES (SEE ACCESSORY DRAWINGS)
- 5. MAKE-UP WATER PRESSURE 20 psi MIN [137 kPa], 50 psi MAX [344 kPa]
- 6. \*-APPROXIMATE DIMENSIONS DO NOT USE FOR PRE-FABRICATION OF CONNECTING PIPING
- 7. 3/4" [19mm] DIA. MOUNTING HOLES. REFER TO RECOMMENDED STEEL SUPPORT DRAWING.
- 8. DIMENSIONS LISTED AS FOLLOWS: ENGLISH FT-IN METRIC [mm]



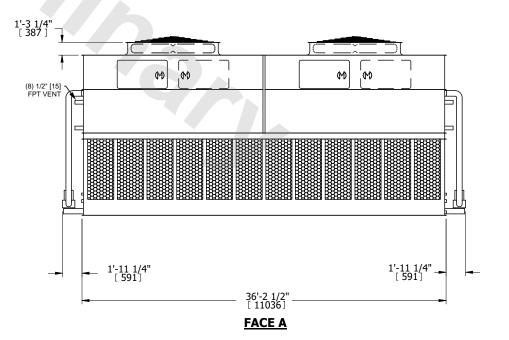


82360 lbs+ [37360] kg+

**OPERATING** 

WEIGHT

131760 lbs+ [59770] kg+



16770 lbs+ [7610] kg+

NO. OF SHIPPING SECTIONS