UNIT	CLOSED CIRCUIT COOLER	
MODEL #	ATWB 20-4L36	SCALE NTS

EVAPCO, INC. Evapeo

HEAVIEST SECTION

WEIGHT

DWG. # WB36M3608-DRC-ST REV. SERIAL # DATE 7/10/2025

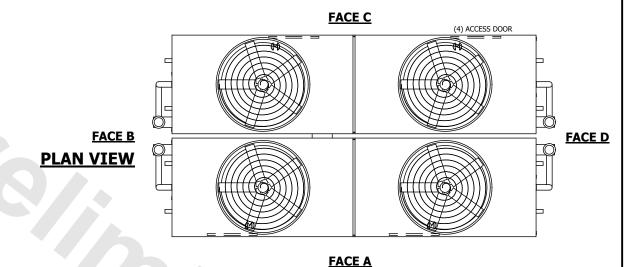
DRAWN BY:

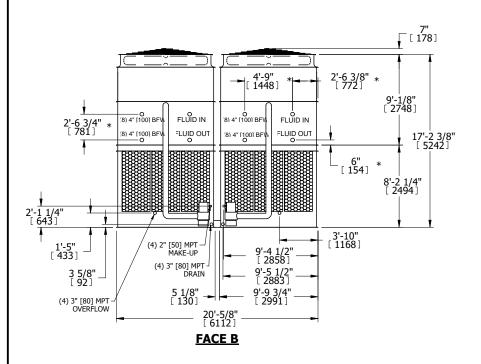
NOTES:

SHIPPING

WEIGHT

- 1. (M)- FAN MOTOR LOCATION
- 2. HÉAVIEST SECTION IS UPPER SECTION
- 3. MPT DENOTES MALE PIPE THREAD
 FPT DENOTES FEMALE PIPE THREAD
 BFW DENOTES BEVELED FOR WELDING
 GVD DENOTES GROOVED
 FLG DENOTES FLANGE
 PE DENOTES PLAIN END
- 4. +UNIT WEIGHT DOES NOT INCLUDE ACCESSORIES (SEE ACCESSORY DRAWINGS)
- 5. MAKE-UP WATER PRESSURE 20 psi MIN [137 kPa], 50 psi MAX [344 kPa]
- 6. *-APPROXIMATE DIMENSIONS DO NOT USE FOR PRE-FABRICATION OF CONNECTING PIPING
- 7. 3/4" [19mm] DIA. MOUNTING HOLES. REFER TO RECOMMENDED STEEL SUPPORT DRAWING.
- 8. DIMENSIONS LISTED AS FOLLOWS: ENGLISH FT-IN METRIC [mm]



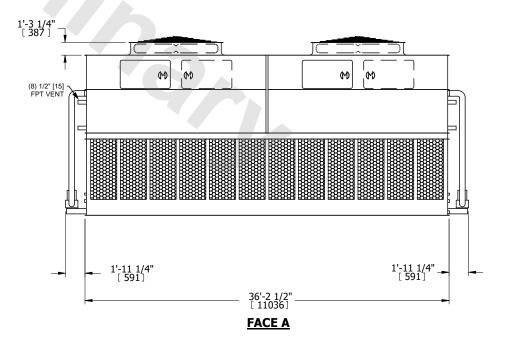


83240 lbs+ [37760] kg+

OPERATING

WEIGHT

132640 lbs+ [60165] kg+



16990 lbs+ [7710] kg+

NO. OF SHIPPING SECTIONS