UNIT	CLOSED CIRCUIT COOLER	
MODEL #	ATWB 20-4M36	SCALE NTS

EVAPCO, INC. EVapco

HEAVIEST SECTION

WEIGHT

DWG. # WB36M3608-DRC-ST REV. SERIAL # DATE 7/8/2025

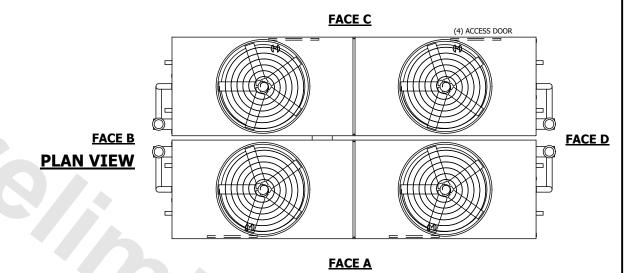
DRAWN BY:

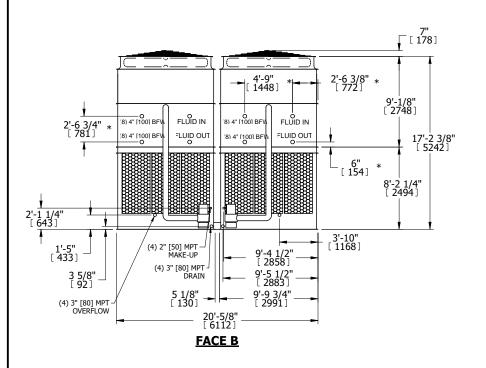
## NOTES:

**SHIPPING** 

WEIGHT

- 1. (M)- FAN MOTOR LOCATION
- 2. HÉAVIEST SECTION IS UPPER SECTION
- 3. MPT DENOTES MALE PIPE THREAD
  FPT DENOTES FEMALE PIPE THREAD
  BFW DENOTES BEVELED FOR WELDING
  GVD DENOTES GROOVED
  FLG DENOTES FLANGE
  PE DENOTES PLAIN END
- 4. +UNIT WEIGHT DOES NOT INCLUDE ACCESSORIES (SEE ACCESSORY DRAWINGS)
- 5. MAKE-UP WATER PRESSURE 20 psi MIN [137 kPa], 50 psi MAX [344 kPa]
- 6. \*-APPROXIMATE DIMENSIONS DO NOT USE FOR PRE-FABRICATION OF CONNECTING PIPING
- 7. 3/4" [19mm] DIA. MOUNTING HOLES. REFER TO RECOMMENDED STEEL SUPPORT DRAWING.
- 8. DIMENSIONS LISTED AS FOLLOWS: ENGLISH FT-IN METRIC [mm]



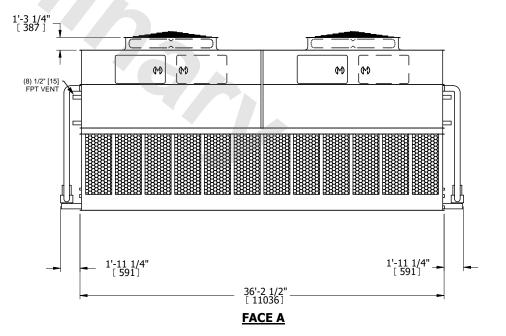


83440 lbs+ [37850] kg+

**OPERATING** 

WEIGHT

132840 lbs+ [60260] kg+



17040 lbs+ [7730] kg+

NO. OF SHIPPING SECTIONS