UNIT	CLOSED CIRCUIT COOLER	
MODEL #	ATWB 4-4F4-Z	SCALE NTS

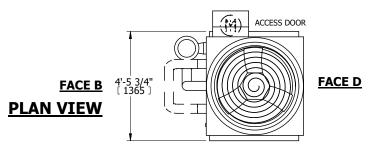
EVAPCO, INC. Evapeo

DWG. # WB3040408-DRE-SF REV. SERIAL # DATE 8/26/2025

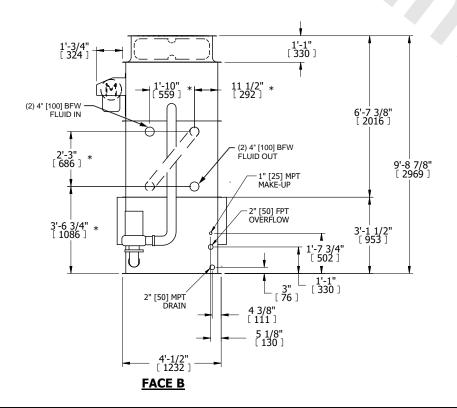
## NOTES:

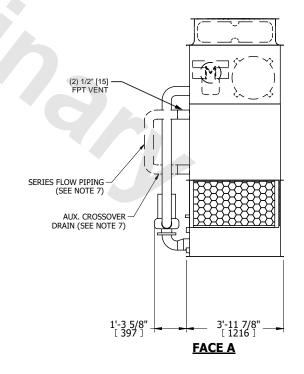
- 1. (M)- FAN MOTOR LOCATION
- 2. HÉAVIEST SECTION IS UPPER SECTION
- 3. MPT DENOTES MALE PIPE THREAD
  FPT DENOTES FEMALE PIPE THREAD
  BFW DENOTES BEVELED FOR WELDING
  GVD DENOTES GROOVED
  FLG DENOTES FLANGE
  PE DENOTES PLAIN END
- 4. +UNIT WEIGHT DOES NOT INCLUDE ACCESSORIES (SEE ACCESSORY DRAWINGS)
- 5. MAKE-UP WATER PRESSURE 20 psi MIN [137 kPa], 50 psi MAX [344 kPa]
- 6. \*-APPROXIMATE DIMENSIONS DO NOT USE FOR PRE-FABRICATION OF CONNECTING PIPING
- 7. SERIES FLOW PIPING AND AUX. CROSSOVER DRAIN BY OTHERS.
- 8. 3/4" [19MM] DIA. MOUNTING HOLES. REFER TO RECOMMENDED STEEL SUPPORT DRAWING.
- 9. DIMENSIONS LISTED AS FOLLOWS: ENGLISH FT-IN [METRIC] MM

## **FACE C**



**FACE A** 





SHIPPING WEIGHT 2280 lbs+ [1035] kg+ OPERATING WEIGHT

3390 lbs+ [1540] kg+

HEAVIEST SECTION WEIGHT

1890 lbs+ [860] kg+

NO. OF SHIPPING SECTIONS

DRAWN BY: