UNIT	CLOSED CIRCUIT COOLER	
MODEL #	ATWB 9-3J8-Z	SCALE NTS

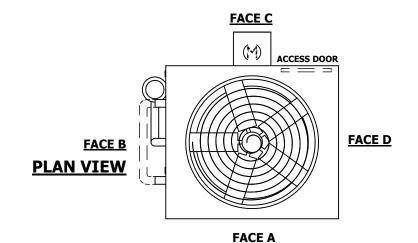
## EVAPCO, INC. EVAPCO

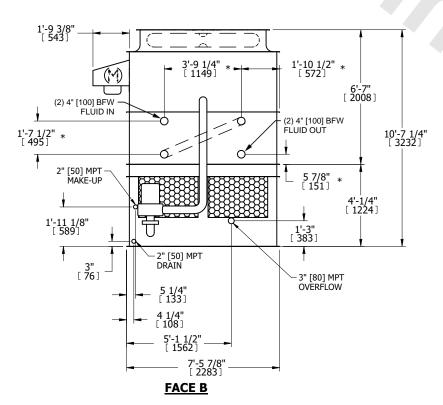
DWG. # WB3090806-DRC-SF REV. SERIAL # DATE 8/26/2025

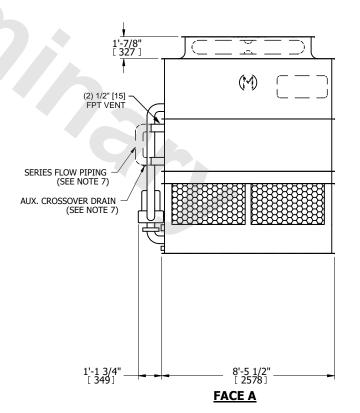
## NOTES:

- 1. (M) FAN MOTOR LOCATION
- 2. HEAVIEST SECTION IS UPPER SECTION
- 3. MPT DENOTES MALE PIPE THREAD FPT DENOTES FEMALE PIPE THREAD BFW DENOTES BEVELED FOR WELDING GVD DENOTES GROOVED FLG DENOTES FLANGE PE DENOTES PLAIN END
- 4. + UNIT WEIGHT DOES NOT INCLUDE ACCESSORIES (SEE SEPARATE DRAWINGS FOR ACCESSORIES)
- 5. MAKE-UP WATER PRESSURE 20 psi MIN [137 kPa], 50 psi MAX [344 kPa]
- 6. \* APPROXIMATE DIMENSIONS DO NOT USE FOR PRE-FABRICATION OF CONNECTING PIPING
- 7. SERIES FLOW PIPING AND AUX. CROSSOVER DRAIN BY OTHERS
- 8. 3/4" [19MM] DIA. MOUNTING HOLES. REFER TO RECOMMENDED STEEL SUPPORT DRAWING.
- 9. DIMENSIONS LISTED AS FOLLOWS:

ENGLISH FT-IN METRIC [mm]







SHIPPING WEIGHT 6960 lbs+ [3160] kg+

OPERATING WEIGHT

10380 lbs+ [4710] kg+

HEAVIEST SECTION WEIGHT

5660 lbs+ [2570] kg+

NO. OF SHIPPING SECTIONS

DRAWN BY: JLG