UNIT	CLOSED CIRCUIT COOLER	
MODEL #	ATWR 17-6I 14-7	SCALE NTS

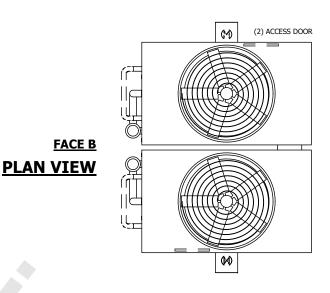
EVAPCO, INC. evapco

DWG. #	WB3171412-DRD-SF	REV
SERIAL #		DATE 7/14/2025

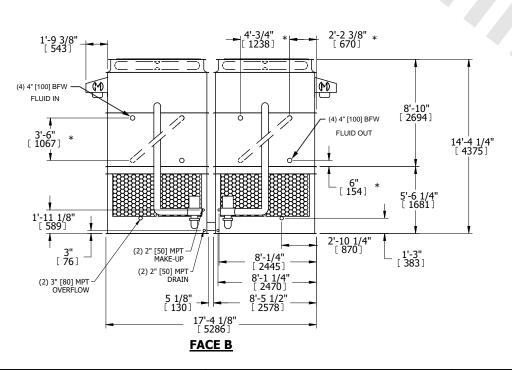
## NOTES:

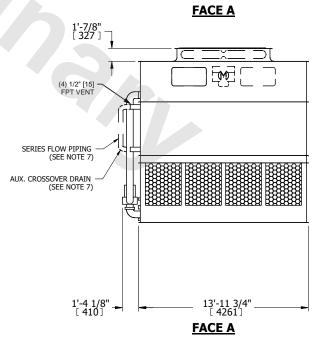
- 1. (M)- FAN MOTOR LOCATION
- 2. HEAVIEST SECTION IS UPPER SECTION
- 3. MPT DENOTES MALE PIPE THREAD
  FPT DENOTES FEMALE PIPE THREAD
  BFW DENOTES BEVELED FOR WELDING
  GVD DENOTES GROOVED
  FLG DENOTES FLANGE
  PE DENOTES PLAIN END
- 4. +UNIT WEIGHT DOES NOT INCLUDE ACCESSORIES (SEE ACCESSORY DRAWINGS)
- 5. MAKE-UP WATÈR PRESSURE 20 psi MIN [137 kPa], 50 psi MAX [344 kPa] 6. \*-APPROXIMATE DIMENSIONS DO NOT USE
- 6. \*-APPROXIMATE DIMENSIONS DO NOT USE FOR PRE-FABRICATION OF CONNECTING PIPING
- 7. SERIES FLOW PIPING AND AUX. CROSSOVER DRAIN BY OTHERS.
- 8. 3/4" [19MM] DIA. MOUNTING HOLES. REFER TO RECOMMENDED STEEL SUPPORT DRAWING.
- 9. DIMENSIONS LISTED AS FOLLOWS: ENGLISH FT-IN METRIC [mm]

## FACE C



**FACE D** 





SHIPPING WEIGHT 34040 lbs+ [15445] kg+

OPERATING WEIGHT

50600 lbs+ [22955] kg+

HEAVIEST SECTION WEIGHT

15010 lbs+ [6810] kg+

NO. OF SHIPPING SECTIONS

DRAWN BY: JLG