UNIT	CLOSED CIRCUIT COOLER	
MODEL #	ATWB 12-3J12-Z	SCALE NTS



DWG. # REV. WB3121206-DRC-SF

## NOTES:

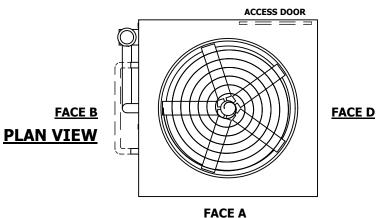
- 1. (M) FAN MOTOR LOCATION
- 2. HEAVIEST SECTION IS UPPER SECTION
- 3. MPT DENOTES MALE PIPE THREAD FPT DENOTES FEMALE PIPE THREAD BFW DENOTES BEVELED FOR WELDING **GVD DENOTES GROOVED** FLG DENOTES FLANGE PE DENOTES PLAIN END
- 4. + UNIT WEIGHT DOES NOT INCLUDE ACCESSORIES (SEE SEPARATE DRAWINGS FOR ACCESSORIES)
- 5. MAKE-UP WATER PRESSURE 20 psi MIN [137 kPa], 50 psi MAX [344 kPa]
- 6. \* APPROXIMATE DIMENSIONS DO NOT USE FOR PRE-FABRICATION OF CONNECTING
- 7. SERIES FLOW PIPING AND AUX. CROSSOVER **DRAIN BY OTHERS**
- 8. 3/4" [19mm] DIA. MOUNTING HOLES. REFER TO RECOMMENDED STEEL SUPPORT DRAWING.
- 9. DIMENSIONS LISTED AS FOLLOWS:

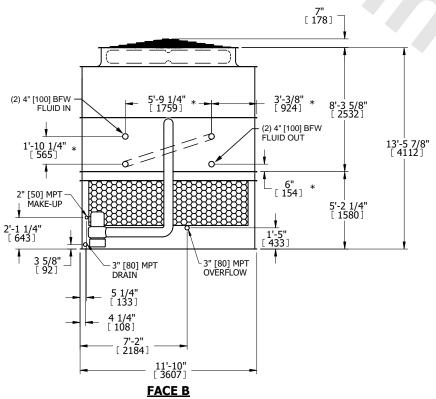
**ENGLISH FT-IN** METRIC [mm]

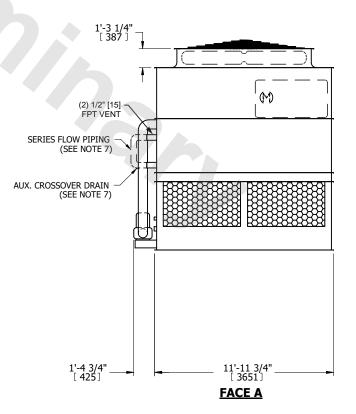


DATE 9/8/2025 SERIAL #

## **FACE C**







**SHIPPING** WEIGHT

14250 lbs+ [6465] kg+

OPERATING WEIGHT

22870 lbs+ [10375] kg+

HEAVIEST SECTION WEIGHT

11540 lbs+ [5235] kg+

NO. OF SHIPPING SECTIONS

DRAWN BY: TLM