UNIT **CLOSED CIRCUIT COOLER** MODEL # NTS ATWB 24-4M24-Z

EVAPCO, INC. evapco

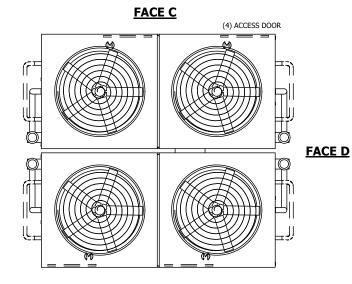


DWG. # REV. WB3242408-DRD-SF DATE 9/13/2025 SERIAL #

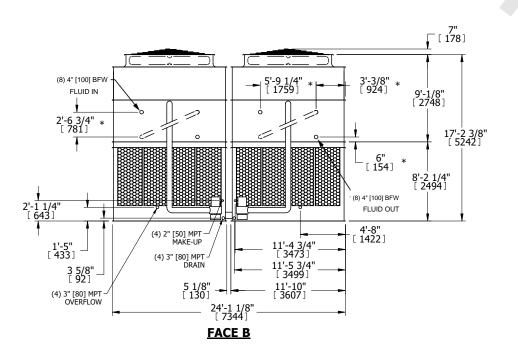
NOTES:

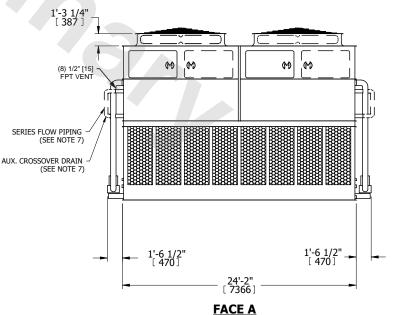
- 1. (M)- FAN MOTOR LOCATION
- 2. HEAVIEST SECTION IS UPPER SECTION
- 3. MPT DENOTES MALE PIPE THREAD FPT DENOTES FEMALE PIPE THREAD BFW DENOTES BEVELED FOR WELDING **GVD DENOTES GROOVED** FLG DENOTES FLANGE PE DENOTES PLAIN END
- 4. +UNIT WEIGHT DOES NOT INCLUDE ACCESSORIES (SEE ACCESSORY DRAWINGS)
- 5. MAKE-UP WATER PRESSURE
- 20 psi MIN [137 kPa], 50 psi MAX [344 kPa] 6. *-APPROXIMATE DIMENSIONS DO NOT USE FOR PRE-FABRICATION OF CONNECTING
- 7. SERIES FLOW PIPING AND AUX. CROSSOVER DRAIN BY OTHERS.
- 8. 3/4" [19MM] DIA. MOUNTING HOLES. REFER TO RECOMMENDED STEEL SUPPORT DRAWING.
- 9. DIMENSIONS LISTED AS FOLLOWS: **ENGLISH FT-IN** METRIC [MM]





FACE A





SHIPPING 67140 lbs+ [30455] kg+ WEIGHT

OPERATING WEIGHT

104920 lbs+ [47595] kg+

HEAVIEST SECTION WEIGHT

13990 lbs+ [6350] kg+

NO. OF SHIPPING SECTIONS

DRAWN BY: JLG