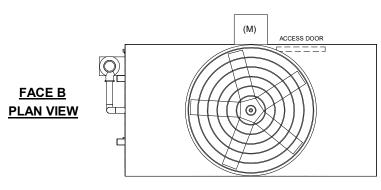
UNIT	CLOSED CIRCUIT COOLER		
MODEL#	ATWB 7-4J14-Z	SCALE NTS	

EVAPCO, INC. Evapco

CW4C071408-DRA-ST	REV	-
SERIAL #	DATE:	8/25/2025

NOTES

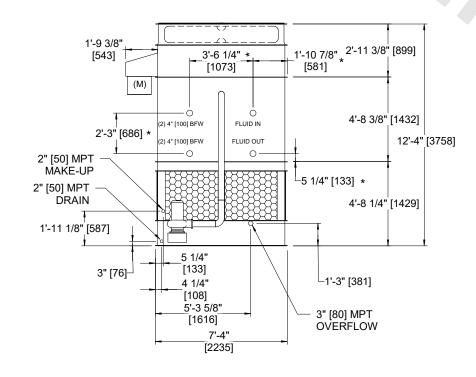
- 1. (M)- FAN MOTOR LOCATION
- 2. HEAVIEST SECTION IS FAN/CASING SECTION
- 3. MPT DENOTES MALE PIPE THREAD
 FPT DENOTES FEMALE PIPE THREAD
 BFW DENOTES BEVELED FOR WELDING
 GVD DENOTES GROOVED
 FLG DENOTES FLANGE
 PE DENOTES PLAIN END
- 4. +UNIT WEIGHT DOES NOT INCLUDE ACCESSORIES (SEE ACCESSORY DRAWINGS)
- 5. MAKE-UP WATER PRESSURE 20 psi MIN [137 kPa], 50 psi MAX [344 kPa]
- 6. *-APPROXIMATE DIMENSIONS DO NOT USE FOR PRE-FABRICATION OF CONNECTING PIPING
- 7. 3/4" [19mm] DIA. MOUNTING HOLES. REFER TO RECOMMENDED STEEL SUPPORT DRAWING.
- 8. DIMENSIONS LISTED AS FOLLOWS: ENGLISH FT-IN METRIC [mm]

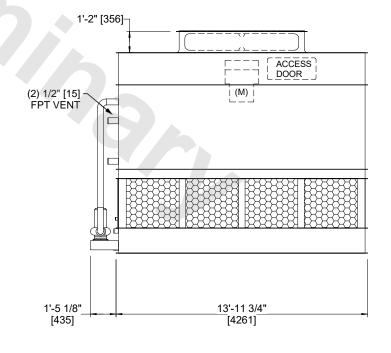


FACE D

FACE A

FACE C





FACE B FACE A

 SHIPPING WEIGHT
 12180 lbs+ [5525] kg+
 OPERATING WEIGHT
 16760 lbs+ [7605] kg+
 HEAVIEST SECTION WEIGHT
 9990 lbs+ [4535] kg+
 NO. OF SHIPPING SECTIONS
 2
 DRAWN BY:
 JLG