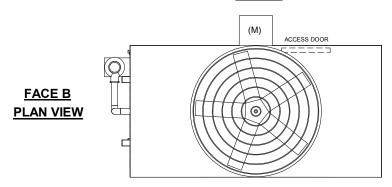
UNIT	CLOSED CIRCUIT COOLER			
MODEL#	ATWB 7-7L14	SCALE	NTS	

EVAPCO, INC. Evapeo

NOTES

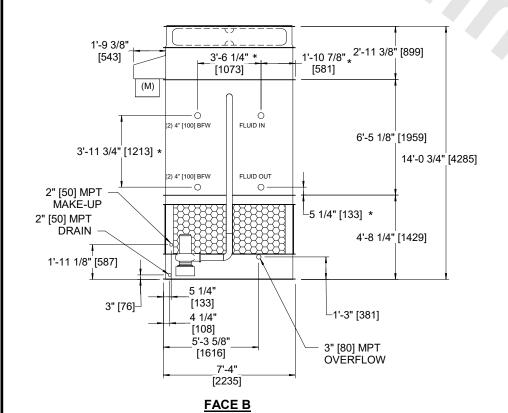
- 1. (M)- FAN MOTOR LOCATION
- 2. HEAVIEST SECTION IS FAN/CASING SECTION
- 3. MPT DENOTES MALE PIPE THREAD
 FPT DENOTES FEMALE PIPE THREAD
 BFW DENOTES BEVELED FOR WELDING
 GVD DENOTES GROOVED
 FLG DENOTES FLANGE
 PE DENOTES PLAIN END
- 4. +UNIT WEIGHT DOES NOT INCLUDE ACCESSORIES (SEE ACCESSORY DRAWINGS)
- 5. MAKE-UP WATER PRESSURE 20 psi MIN [137 kPa], 50 psi MAX [344 kPa]
- 6. *-APPROXIMATE DIMENSIONS DO NOT USE FOR PRE-FABRICATION OF CONNECTING PIPING
- 7. 3/4" [19mm] DIA. MOUNTING HOLES. REFER TO RECOMMENDED STEEL SUPPORT DRAWING.
- 8. DIMENSIONS LISTED AS FOLLOWS: ENGLISH FT-IN METRIC [mm]

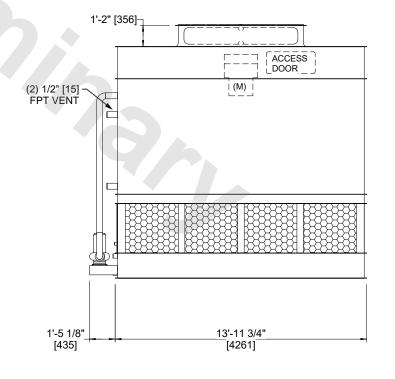


FACE D

FACE A

FACE C





FACE A

SHIPPING WEIGHT 15610 lbs+ [7085] kg+

OPERATING WEIGHT

21910 lbs+ [9940] kg+

HEAVIEST SECTION WEIGHT

13420 lbs+ [6090] kg+

NO. OF SHIPPING SECTIONS

DRAWN BY:

JLG