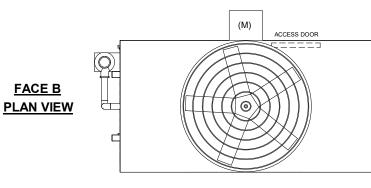
UNIT	CLOSED CIRCUIT COOLER			
MODEL#	ATWB 7-6L14-Z	SCALE	NTS	

EVAPCO, INC. Evapeo

NOTES

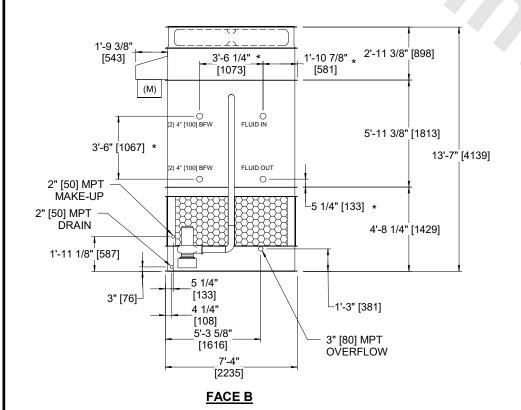
- 1. (M)- FAN MOTOR LOCATION
- 2. HEAVIEST SECTION IS FAN/CASING SECTION
- 3. MPT DENOTES MALE PIPE THREAD
 FPT DENOTES FEMALE PIPE THREAD
 BFW DENOTES BEVELED FOR WELDING
 GVD DENOTES GROOVED
 FLG DENOTES FLANGE
 PE DENOTES PLAIN END
- 4. +UNIT WEIGHT DOES NOT INCLUDE ACCESSORIES (SEE ACCESSORY DRAWINGS)
- 5. MAKE-UP WATER PRESSURE
 20 psi MIN [137 kPa], 50 psi MAX [344 kPa]
 6. *APPROXIMATE DIMENSIONS DO NOT US
- 6. *-APPROXIMATE DIMENSIONS DO NOT USE FOR PRE-FABRICATION OF CONNECTING PIPING
- 7. 3/4" [19mm] DIA. MOUNTING HOLES. REFER TO RECOMMENDED STEEL SUPPORT DRAWING.
- 8. DIMENSIONS LISTED AS FOLLOWS: ENGLISH FT-IN METRIC [mm]

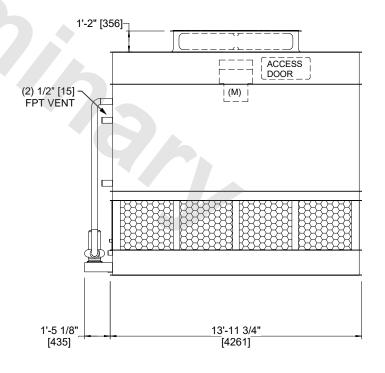




FACE D

FACE A





FACE A

SHIPPING WEIGHT 15580 lbs+ [7070] kg+

OPERATING WEIGHT 21300 lbs+ [9665] kg+

HEAVIEST SECTION WEIGHT 13390 lbs+ [6075] kg+

NO. OF SHIPPING SECTIONS

DRAWN BY:

JLG