UNIT	CLOSED CIRCUIT COOLER		
MODEL #	LSWF 4-2F6-7	SCALE NTS	

EVAPCO, INC. Evapeo

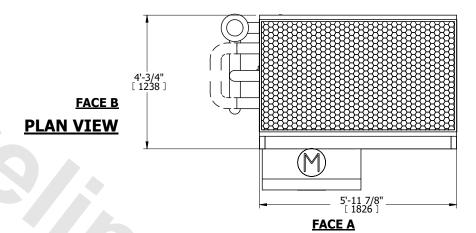
WG. #	WLE040604-DRE-SF	REV.
ERIAL #		DATE 7/9/2025

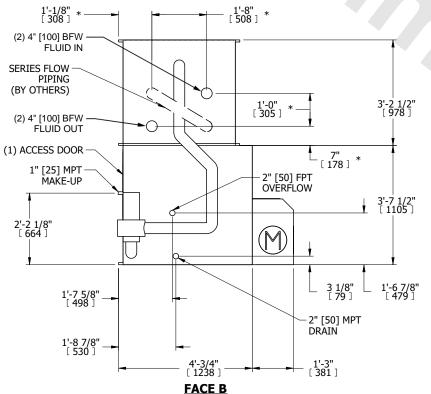
FACE D

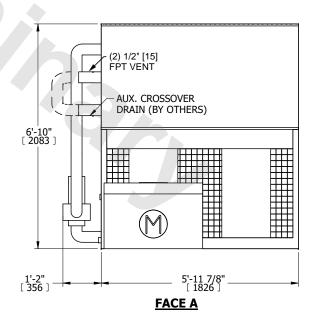
NOTES:

- 1. (M)- FAN MOTOR LOCATION
- 2. MPT DENOTES MALE PIPE THREAD FPT DENOTES FEMALE PIPE THREAD BFW DENOTES BEVELED FOR WELDING GVD DENOTES GROOVED FLG DENOTES FLANGE PE DENOTES PLAIN END
- 3. +UNIT WEIGHT DOES NOT INCLUDE ACCESSORIES (SEE ACCESSORY DRAWINGS)
- 4. 3/4" [19mm] DIA. MOUNTING HOLES. REFER TO RECOMMENDED STEEL SUPPORT DRAWING
- 5. DIMENSIONS LISTED AS FOLLOWS: ENGLISH FT IN [METRIC] [mm]
- 6. * APPROXIMATE DIMENSIONS DO NOT USE FOR PRE-FABRICATION OF CONNECTING PIPING.
- 7. MAKE-UP WATER PRESSURE
- 20 psi [137 kPa] MIN, 50 psi [344 kPa] MAX 8. MAKE-UP CONNECTION LOCATED 7-5/8" [194] FROM CONNECTION END OF UNIT
- 9. SERIES FLOW PIPING AND AUX. CROSSOVER DRAIN ARE BY OTHERS

FACE C







SHIPPING WEIGHT

2360 lbs+ [1075] kg+

OPERATING WEIGHT

3290 lbs+ [1495] kg+

HEAVIEST SECTION WEIGHT

1230 lbs+ [560] kg+

NO. OF SHIPPING SECTIONS

DRAWN BY: