UNIT	CLOSED CIRCUIT COOLER	
MODEL #	I SWF 4-3H6-7	SCALE NTS

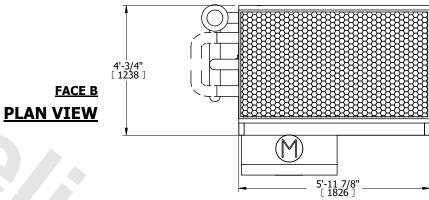
EVAPCO, INC. Evapeo

DWG. # REV. WLE040606-DRD-SF DATE 7/10/2025 SERIAL #

NOTES:

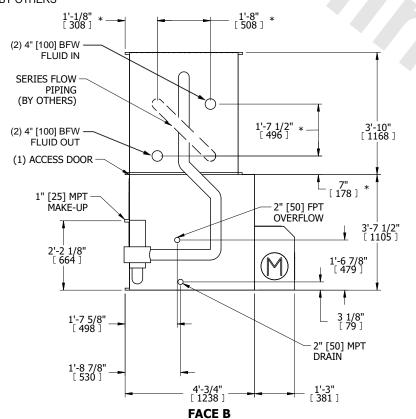
- 1. (M)- FAN MOTOR LOCATION
- 2. MPT DENOTES MALE PIPE THREAD FPT DENOTES FEMALE PIPE THREAD BFW DENOTES BEVELED FOR WELDING **GVD DENOTES GROOVED** FLG DENOTES FLANGE PE DENOTES PLAIN END
- 3. +UNIT WEIGHT DOES NOT INCLUDE
- ACCESSORIES (SEE ACCESSORY DRAWINGS) 4. 3/4" [19mm] DIA. MOUNTING HOLES. REFER TO
- RECOMMENDED STEEL SUPPORT DRAWING 5. DIMENSIONS LISTED AS FOLLOWS: ENGLISH FT IN [METRIC] [mm]
- 6. * APPROXIMATE DIMENSIONS DO NOT USE FOR PRE-FABRICATION OF CONNECTING PIPING
- 7. HEAVIEST SECTION IS COIL SECTION
- 8. MAKE-UP WATER PRESSURE
- 20 psi [137 kPa] MIN, 50 psi [344 kPa] MAX
- 9. MAKE-UP CONNECTION LOCATED 7-5/8" [194] FROM CONNECTION END OF UNIT
- 10. SERIES FLOW PIPING AND AUX. CROSSOVER DRAIN ARE BY OTHERS

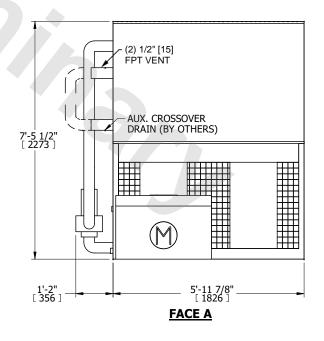




FACE D

FACE A





SHIPPING 2780 lbs+ [1265] kg+ WEIGHT

OPERATING WEIGHT

3830 lbs+ [1740] kg+

HEAVIEST SECTION WEIGHT

1590 lbs+ [725] kg+

NO. OF SHIPPING SECTIONS

DRAWN BY: