UNIT	CLOSED CIRCUIT COOLER	
MODEL #	LSWF 4-316-7	SCALE NTS

EVAPCO, INC. Evapeo

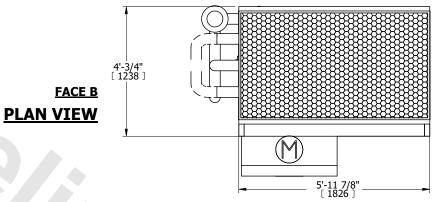
DWG. # WLE040606-DRD-SF REV. SERIAL # DATE 7/11/2025

**FACE D** 

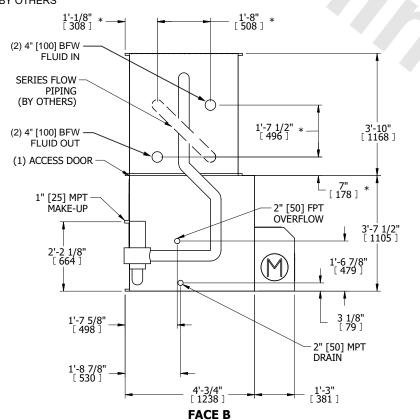
## NOTES:

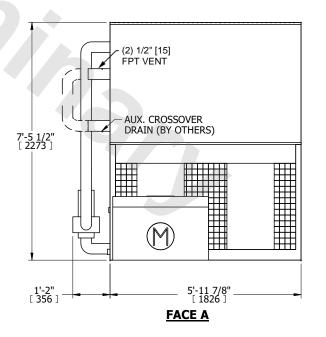
- 1. (M)- FAN MOTOR LOCATION
- 2. MPT DENOTES MALE PIPE THREAD
  FPT DENOTES FEMALE PIPE THREAD
  BFW DENOTES BEVELED FOR WELDING
  GVD DENOTES GROOVED
  FLG DENOTES FLANGE
  PE DENOTES PLAIN END
- 3. +UNIT WEIGHT DOES NOT INCLUDE ACCESSORIES (SEE ACCESSORY DRAWINGS)
- 4. 3/4" [19mm] DIA. MOUNTING HOLES. REFER TO RECOMMENDED STEEL SUPPORT DRAWING
- 5. DIMENSIONS LISTED AS FOLLOWS: ENGLISH FT IN [METRIC] [mm]
- 6. \* APPROXIMATE DIMENSIONS DO NOT USE FOR PRE-FABRICATION OF CONNECTING PIPING
- 7. HEAVIEST SECTION IS COIL SECTION
- 8. MAKE-UP WATER PRESSURE
- 20 psi [137 kPa] MIN, 50 psi [344 kPa] MAX 9. MAKE-UP CONNECTION LOCATED 7-5/8" [194]
- FROM CONNECTION END OF UNIT
- 10. SERIES FLOW PIPING AND AUX. CROSSOVER DRAIN ARE BY OTHERS

## **FACE C**



**FACE A** 





SHIPPING WEIGHT 2800 lbs+ [1275] kg+

OPERATING WEIGHT

3850 lbs+ [1750] kg+

HEAVIEST SECTION WEIGHT

1590 lbs+ [725] kg+

NO. OF SHIPPING SECTIONS

DRAWN BY: