UNIT	CLOSED CIRCUIT COOLER	
MODEL #	LSWE 4-4I9-Z	SCALE NTS
NOTES:	N MOTOR I OCATION	

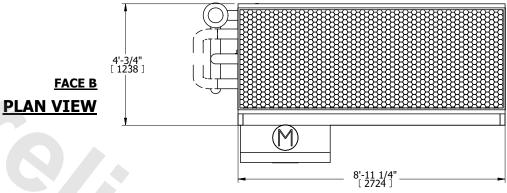


DWG. # REV. WLE040908-DRD-SF DATE 7/13/2025 SERIAL #

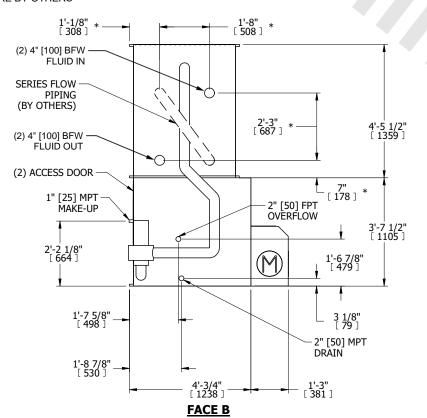
FACE D

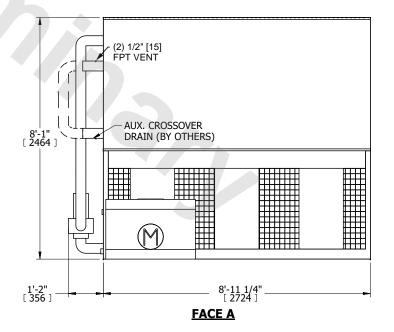
- 2. MPT DENOTES MALE PIPE THREAD FPT DENOTES FEMALE PIPE THREAD BFW DENOTES BEVELED FOR WELDING **GVD DENOTES GROOVED** FLG DENOTES FLANGE PE DENOTES PLAIN END
- 3. +UNIT WEIGHT DOES NOT INCLUDE ACCESSORIES (SEE ACCESSORY DRAWINGS)
- 4. 3/4" [19mm] DIA. MOUNTING HOLES. REFER TO RECOMMENDED STEEL SUPPORT DRAWING
- 5. DIMENSIONS LISTED AS FOLLOWS: ENGLISH FT IN [METRIC] [mm]
- 6. * APPROXIMATE DIMENSIONS DO NOT USE FOR PRE-FABRICATION OF CONNECTING PIPING
- 7. HEAVIEST SECTION IS COIL SECTION
- 8. MAKE-UP WATER PRESSURE
- 20 psi [137 kPa] MIN, 50 psi [344 kPa] MAX
- 9. MAKE-UP CONNECTION LOCATED 7-5/8" [194] FROM CONNECTION END OF UNIT
- 10. SERIES FLOW PIPING AND AUX. CROSSOVER DRAIN ARE BY OTHERS

FACE C



FACE A





SHIPPING 4330 lbs+ [1965] kg+ WEIGHT

OPERATING WEIGHT

6080 lbs+ [2760] kg+

HEAVIEST SECTION WEIGHT

2770 lbs+ [1260] kg+

NO. OF SHIPPING SECTIONS

DRAWN BY: