UNIT	CLOSED CIRCUIT COOLER	
MODEL #	LSWE 8P-3K12	SCALE NTS

EVAPCO, INC. Evapeo

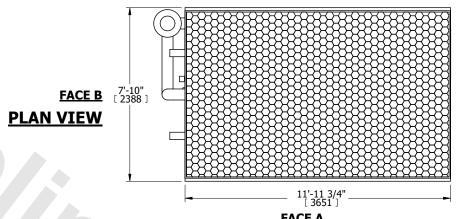
DWG. # REV. WLEP81206-DRD-ST DATE 7/9/2025 SERIAL #

**FACE D** 

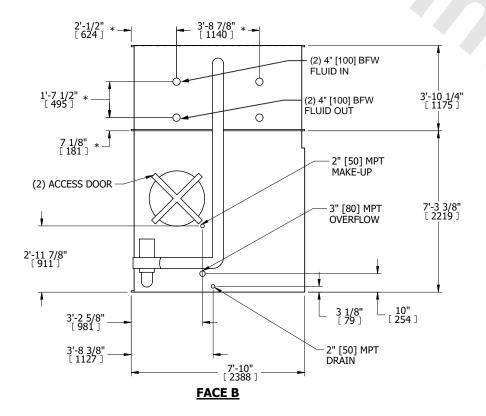
## NOTES:

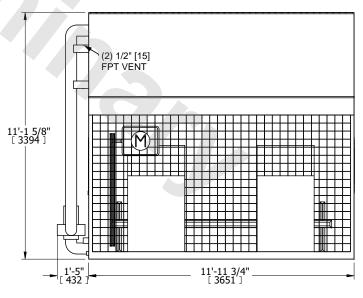
- 1. (M)- FAN MOTOR LOCATION
- 2. HÉAVIEST SECTION IS COIL SECTION 3. MPT DENOTES MALE PIPE THREAD
- FPT DENOTES FEMALE PIPE THREAD BFW DENOTES BEVELED FOR WELDING
- **GVD DENOTES GROOVED** FLG DENOTES FLANGE
- PE DENOTES PLAIN END
- 4. +UNIT WEIGHT DOES NOT INCLUDE ACCESSORIES (SEE ACCESSORY DRAWINGS)
- 5. 3/4" [19mm] DIA. MOUNTING HOLES. REFER TÓ RECOMMENDED STEEL SUPPORT DRAWING
- 6. DIMENSIONS LISTED AS FOLLOWS: ENGLISH FT IN [METRIC] [mm]
- 7. \* APPROXIMATE DIMENSIONS DO NOT USE FOR PRE-FABRICATION OF CONNECTING PIPING
- 8. MAKE-UP WATER PRESSURE 20 psi [137 kPa] MIN, 50 psi [344 kPa] MAX

## **FACE C**



**FACE A** 





**FACE A** 

**SHIPPING** 9660 lbs+ [4385] kg+ WEIGHT

OPERATING WEIGHT

14700 lbs+ [6670] kg+

HEAVIEST SECTION WEIGHT

5870 lbs+ [2665] kg+

NO. OF SHIPPING SECTIONS

DRAWN BY: