UNIT	CLOSED CIRCUIT COOLER	
MODEL #	LSWE 8P-4M12	SCALE NTS

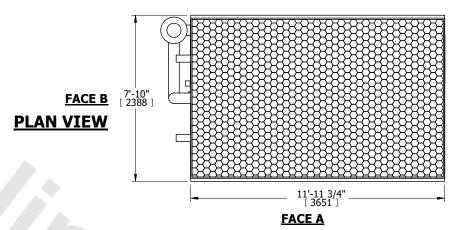
EVAPCO, INC. Evapeo

**FACE D** 

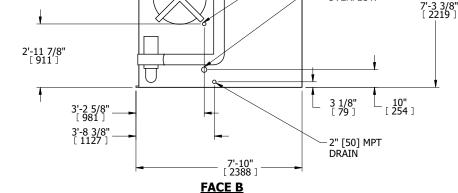
## NOTES:

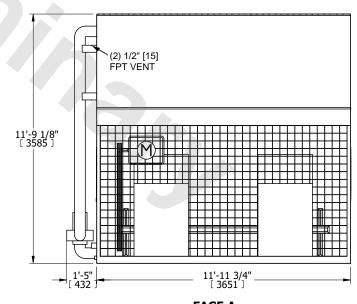
- 1. (M)- FAN MOTOR LOCATION
- 2. HÉAVIEST SECTION IS COIL SECTION
- 3. MPT DENOTES MALE PIPE THREAD FPT DENOTES FEMALE PIPE THREAD BFW DENOTES BEVELED FOR WELDING GVD DENOTES GROOVED FLG DENOTES FLANGE PE DENOTES PLAIN END
- 4. +UNIT WEIGHT DOES NOT INCLUDE ACCESSORIES (SEE ACCESSORY DRAWINGS)
- 5. 3/4" [19mm] DIA. MOUNTING HOLES. REFER TÓ RECOMMENDED STEEL SUPPORT DRAWING
- 6. DIMENSIONS LISTED AS FOLLOWS: ENGLISH FT IN [METRIC] [mm]
- 7. \* APPROXIMATE DIMENSIONS DO NOT USE FOR PRE-FABRICATION OF CONNECTING PIPING
- 8. MAKE-UP WATER PRESSURE 20 psi [137 kPa] MIN, 50 psi [344 kPa] MAX

## **FACE C**



2'-1/2" \* - 3'-8 7/8" \* - (2) 4" [100] BFW FLUID IN (2) 4" [100] BFW FLUID OUT (1365] 7 1/8" \* - (2) ACCESS DOOR - 2" [50] MPT MAKE-UP





FACE A

OPERATING WEIGHT

16760 lbs+ [7605] kg+

3" [80] MPT OVERFLOW

> HEAVIEST SECTION WEIGHT

7330 lbs+ [3325] kg+

NO. OF SHIPPING SECTIONS

DRAWN BY: