UNIT	CLOSED CIRCUIT COOLER	
MODEL #	LSWE 10-4N12	SCALE NTS

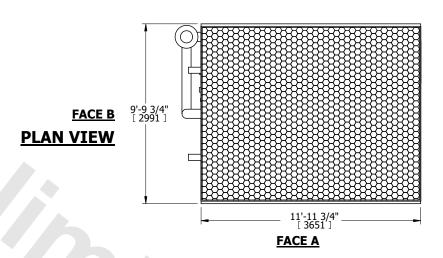
EVAPCO, INC. Evapeo

DWG. # WLETM1208-DRD-ST REV. 
SERIAL # DATE 7/17/2025

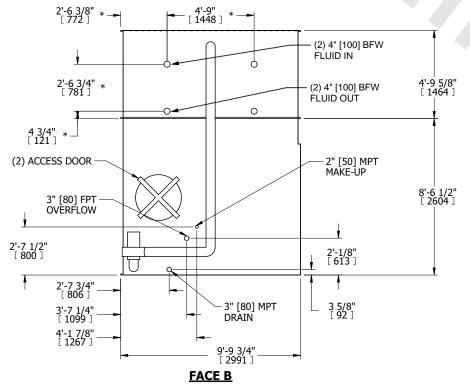
## NOTES

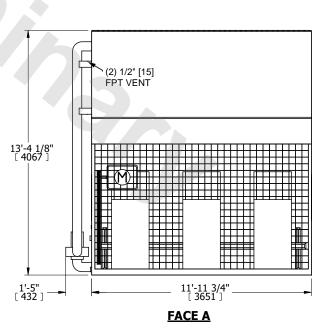
- 1. (M)- FAN MOTOR LOCATION
- 2. HÉAVIEST SECTION IS COIL SECTION
- 3. MPT DENOTES MALE PIPE THREAD FPT DENOTES FEMALE PIPE THREAD BFW DENOTES BEVELED FOR WELDING GVD DENOTES GROOVED
  - FLG DENOTES FLANGE
- PE DENOTES PLAIN END 4. +UNIT WEIGHT DOES NOT INCLUDE
- ACCESSORIES (SEE ACCESSORY DRAWINGS) 5. 3/4" [19mm] DIA. MOUNTING HOLES. REFER TO
- RECOMMENDED STEEL SUPPORT DRAWING
- 6. DIMENSIONS LISTED AS FOLLOWS: ENGLISH FT IN  $[{\sf METRIC}]$  [mm]
- 7. \* APPROXIMATE DIMENSIONS DO NOT USE FOR PRE-FABRICATION OF CONNECTING PIPING
- 8. MAKE-UP WATER PRESSURE 20 psi [137 kPa] MIN, 50 psi [344 kPa] MAX

## FACE C



FACE D





OPERATING WEIGHT

21980 lbs+ [9970] kg+

HEAVIEST SECTION WEIGHT

9800 lbs+ [4450] kg+

NO. OF SHIPPING SECTIONS

DRAWN BY: