UNIT CLOSED CIRCUIT COOLER		COOLER
MODEL #	LSWE 10-7N12	SCALE NTS

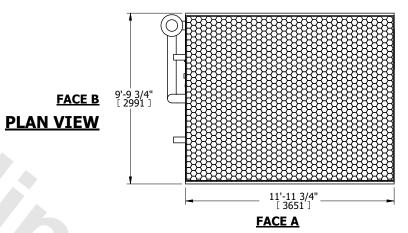


DWG. # REV. WLETM1214-DRD-ST DATE 7/9/2025 SERIAL #

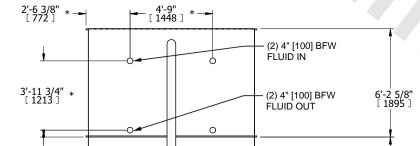
NOTES:

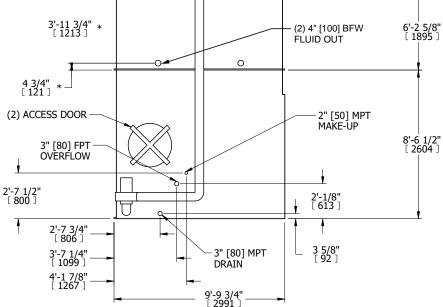
- 1. (M)- FAN MOTOR LOCATION
- 2. HÉAVIEST SECTION IS COIL SECTION
- 3. MPT DENOTES MALE PIPE THREAD FPT DENOTES FEMALE PIPE THREAD BFW DENOTES BEVELED FOR WELDING
- **GVD DENOTES GROOVED** FLG DENOTES FLANGE
- PE DENOTES PLAIN END
- 4. +UNIT WEIGHT DOES NOT INCLUDE ACCESSORIES (SEE ACCESSORY DRAWINGS)
- 5. 3/4" [19mm] DIA. MOUNTING HOLES. REFER TÓ RECOMMENDED STEEL SUPPORT DRAWING
- 6. DIMENSIONS LISTED AS FOLLOWS: ENGLISH FT IN [METRIC] [mm]
- 7. * APPROXIMATE DIMENSIONS DO NOT USE FOR PRE-FABRICATION OF CONNECTING PIPING
- 8. MAKE-UP WATER PRESSURE 20 psi [137 kPa] MIN, 50 psi [344 kPa] MAX

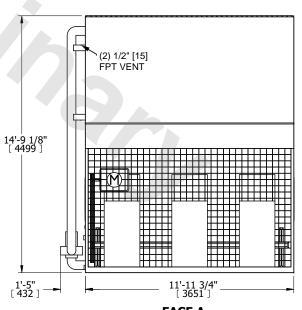
FACE C



FACE D







FACE A

SHIPPING 20800 lbs+ [9435] kg+ WEIGHT

OPERATING WEIGHT

FACE B

29900 lbs+ [13565] kg+

HEAVIEST SECTION WEIGHT

15750 lbs+ [7145] kg+

NO. OF SHIPPING SECTIONS

DRAWN BY: