UNIT	CLOSED CIRCUIT COOLER	
MODEL #	eco-LSWE 8P-6P18	SCALE NTS

EVAPCO, INC. Evapeo

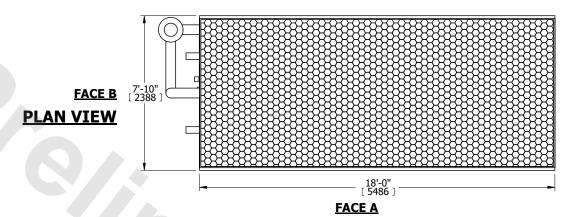
DWG. # WLEP81812-DRD-ST REV. SERIAL # DATE 8/17/2025

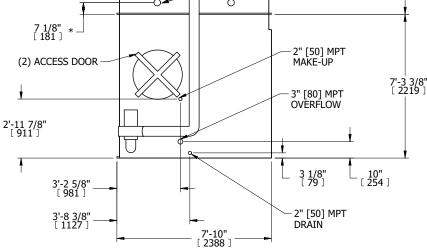
FACE D

NOTES:

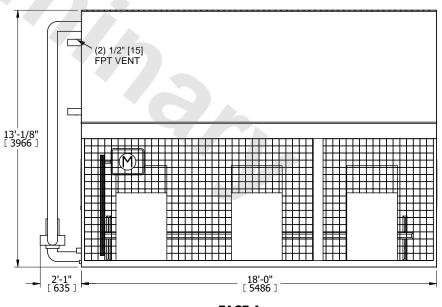
- 1. (M)- FAN MOTOR LOCATION
- 2. HÉAVIEST SECTION IS COIL SECTION
- 3. MPT DENOTES MALE PIPE THREAD FPT DENOTES FEMALE PIPE THREAD BFW DENOTES BEVELED FOR WELDING GVD DENOTES GROOVED FLG DENOTES FLANGE PE DENOTES PLAIN END
- 4. +UNIT WEIGHT DOES NOT INCLUDE ACCESSORIES (SEE ACCESSORY DRAWINGS)
- 5. 3/4" [19mm] DIA. MOUNTING HOLES. REFER TÓ RECOMMENDED STEEL SUPPORT DRAWING
- 6. DIMENSIONS LISTED AS FOLLOWS: ENGLISH FT IN [METRIC] [mm]
- 7. * APPROXIMATE DIMENSIONS DO NOT USE FOR PRE-FABRICATION OF CONNECTING PIPING
- 8. MAKE-UP WATER PRESSURE 20 psi [137 kPa] MIN, 50 psi [344 kPa] MAX

FACE C





FACE B



FACE A

SHIPPING WEIGHT 25910 lbs+ [11755] kg+ OPERATING WEIGHT

35860 lbs+ [16270] kg+

HEAVIEST SECTION WEIGHT

20300 lbs+ [9210] kg+

NO. OF SHIPPING SECTIONS

DRAWN BY: