UNIT **CLOSED CIRCUIT COOLER** MODEL # NTS eco-LSWE 10-4O12

EVAPCO, INC. Evapco

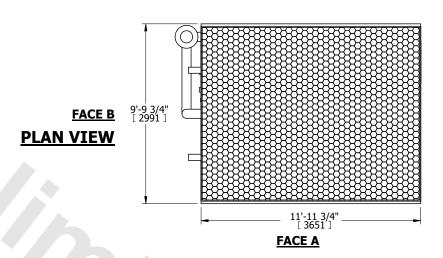


DWG. # REV. WLETM1208-DRD-ST DATE 8/18/2025 SERIAL #

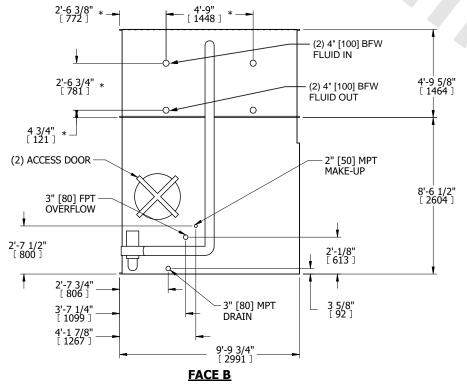
## NOTES:

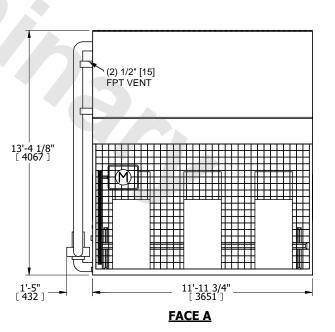
- 1. (M)- FAN MOTOR LOCATION
- 2. HÉAVIEST SECTION IS COIL SECTION
- 3. MPT DENOTES MALE PIPE THREAD FPT DENOTES FEMALE PIPE THREAD BFW DENOTES BEVELED FOR WELDING **GVD DENOTES GROOVED** 
  - FLG DENOTES FLANGE
- PE DENOTES PLAIN END 4. +UNIT WEIGHT DOES NOT INCLUDE
- ACCESSORIES (SEE ACCESSORY DRAWINGS)
- 5. 3/4" [19mm] DIA. MOUNTING HOLES. REFER TÓ RECOMMENDED STEEL SUPPORT DRAWING
- 6. DIMENSIONS LISTED AS FOLLOWS: ENGLISH FT IN [METRIC] [mm]
- 7. \* APPROXIMATE DIMENSIONS DO NOT USE FOR PRE-FABRICATION OF CONNECTING PIPING
- 8. MAKE-UP WATER PRESSURE 20 psi [137 kPa] MIN, 50 psi [344 kPa] MAX

## **FACE C**



FACE D





**SHIPPING** 17770 lbs+ [8065] kg+ WEIGHT

OPERATING WEIGHT

24900 lbs+ [11295] kg+

HEAVIEST SECTION WEIGHT

12710 lbs+ [5770] kg+

NO. OF SHIPPING SECTIONS

DRAWN BY: