UNIT CLOSED CIRCUIT COOLER			EVADOO TNO	evapco	DWG. #
MODEL #	eco-LSWE 4-3J18-Z	SCALE NTS	EVAPCO, INC.		SERIAL #
` '	AN MOTOR LOCATION ENOTES MALE PIPE THREAD				

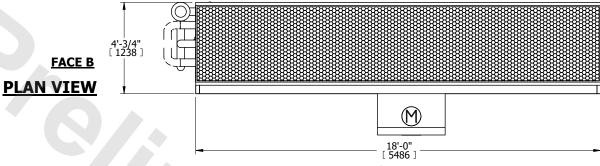
REV. LE041806-DRD-SF DATE 8/27/2025

FPT DENOTES FEMALE PIPE THREAD BFW DENOTES BEVELED FOR WELDING **GVD DENOTES GROOVED** 

FLG DENOTES FLANGE

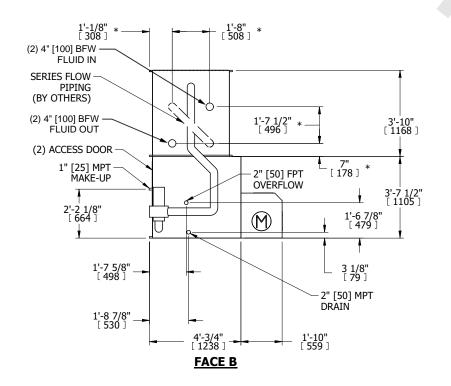
- PE DENOTES PLAIN END 3. +UNIT WEIGHT DOES NOT INCLUDE
- ACCESSORIES (SEE ACCESSORY DRAWINGS) 4. 3/4" [19mm] DIA. MOUNTING HOLES. REFER TO RECOMMENDED STEEL SUPPORT DRAWING
- 5. DIMENSIONS LISTED AS FOLLOWS: ENGLISH FT IN [METRIC] [mm]
- 6. \* APPROXIMATE DIMENSIONS DO NOT USE FOR PRE-FABRICATION OF CONNECTING PIPING
- 7. HEAVIEST SECTION IS COIL SECTION
- 8. MAKE-UP WATER PRESSURE 20 psi [137 kPa] MIN, 50 psi [344 kPa] MAX
- 9. MAKE-UP CONNECTION LOCATED 7-5/8" [194] FROM CONNECTION END OF UNIT
- 10. SERIES FLOW PIPING AND AUX. CROSSOVER DRAIN ARE BY OTHERS

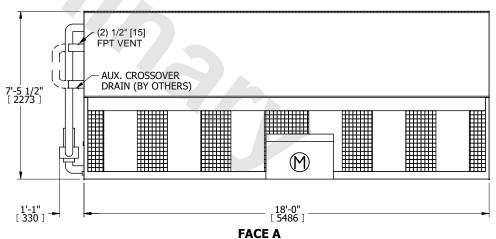
## **FACE C**



**FACE D** 

**FACE A** 





**SHIPPING** WEIGHT