UNIT	CLOSED CIRCUIT COOLER	
MODEL #	eco-LSWE 5-6M12-Z	SCALE NTS

EVAPCO, INC. Evapeo

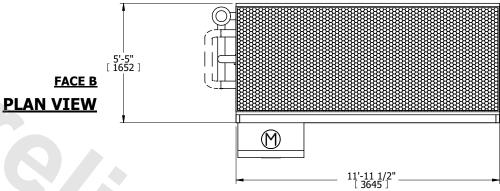
DWG. # REV. WLE051212-DRD-SF DATE 8/25/2025 SERIAL #

**FACE D** 

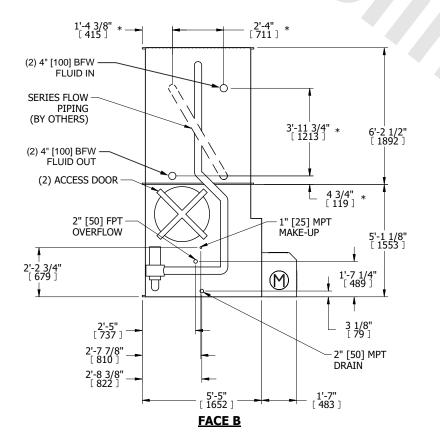
## NOTES:

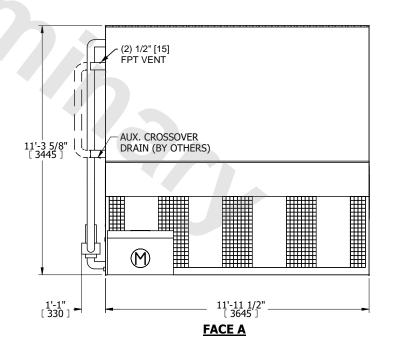
- 1. (M)- FAN MOTOR LOCATION
- 2. MPT DENOTES MALE PIPE THREAD FPT DENOTES FEMALE PIPE THREAD BFW DENOTES BEVELED FOR WELDING **GVD DENOTES GROOVED** FLG DENOTES FLANGE PE DENOTES PLAIN END
- 3. +UNIT WEIGHT DOES NOT INCLUDE ACCESSORIES (SEE ACCESSORY DRAWINGS)
- 4. 3/4" [19mm] DIA. MOUNTING HOLES. REFER TO RECOMMENDED STEEL SUPPORT DRAWING
- 5. DIMENSIONS LISTED AS FOLLOWS: ENGLISH FT IN [METRIC] [mm]
- 6. \* APPROXIMATE DIMENSIONS DO NOT USE FOR PRE-FABRICATION OF CONNECTING PIPING
- 7. HEAVIEST SECTION IS COIL SECTION
- 8. MAKE-UP WATER PRESSURE
- 20 psi [137 kPa] MIN, 50 psi [344 kPa] MAX 9. SERIES FLOW PIPING AND AUX. CROSSOVER DRAIN ARE BY OTHERS

## **FACE C**



**FACE A** 





**SHIPPING** WEIGHT

11900 lbs+ [5400] kg+

OPERATING WEIGHT

16370 lbs+ [7430] kg+

HEAVIEST SECTION WEIGHT

9070 lbs+ [4115] kg+

NO. OF SHIPPING SECTIONS

DRAWN BY: