EVAPCO, INC. Evapeo

DWG. # WLEP81206-DRD-SF REV. SERIAL # DATE 8/25/2025

**FACE D** 

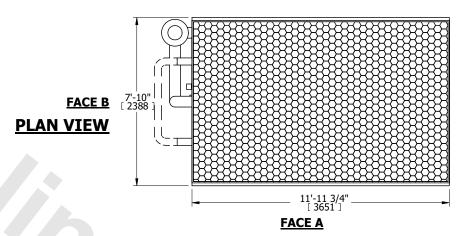
## NOTES:

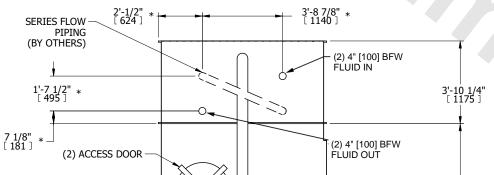
- 1. (M)- FAN MOTOR LOCATION
- 2. MPT DENOTES MALE PIPE THREAD
  FPT DENOTES FEMALE PIPE THREAD
  BFW DENOTES BEVELED FOR WELDING
  GVD DENOTES GROOVED
  FLG DENOTES FLANGE
  PE DENOTES PLAIN END
- 3. +UNIT WEIGHT DOES NOT INCLUDE ACCESSORIES (SEE ACCESSORY DRAWINGS)
- 4. 3/4" [19mm] DIA. MOUNTING HOLES. REFER TÓ RECOMMENDED STEEL SUPPORT DRAWING
- 5. DIMENSIONS LISTED AS FOLLOWS: ENGLISH FT IN [METRIC] [mm]
- 6. \* APPROXIMATE DIMENSIONS DO NOT USE FOR PRE-FABRICATION OF CONNECTING PIPING

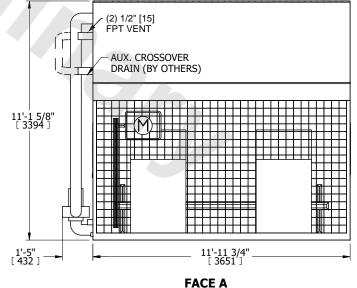
3" [80] MPT OVERFLOW

- 7. HEAVIEST SECTION IS COIL SECTION
- 8. MAKE-UP WATER PRESSURE
- 20 psi [137 kPa] MIN, 50 psi [344 kPa] MAX
- 9. SERIES FLOW PIPING AND AUX. CROSSOVER DRAIN ARE BY OTHERS

## **FACE C**







2" [50] MPT
DRAIN

FACE B

2'-11 7/8" [ 911 ]

> OPERATING WEIGHT

16470 lbs+ [7475] kg+

2" [50] MPT

MAKE-UP

7'-3 3/8" [ 2219 ]

10" [ 254 ]

HEAVIEST SECTION WEIGHT

7610 lbs+ [3455] kg+

NO. OF SHIPPING SECTIONS

DRAWN BY: