JNIT	CLOSED CIRCUIT COOLER	
10DEL #	eco-l SWF 10-5N12-7	SCALE NTS

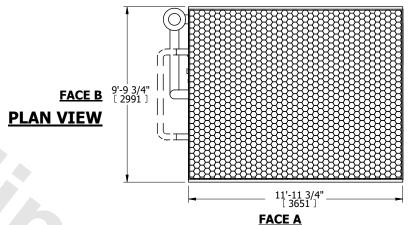
EVAPCO, INC. Evapeo

DWG. # WLETM1210-DRD-SF REV. SERIAL # DATE 8/30/2025

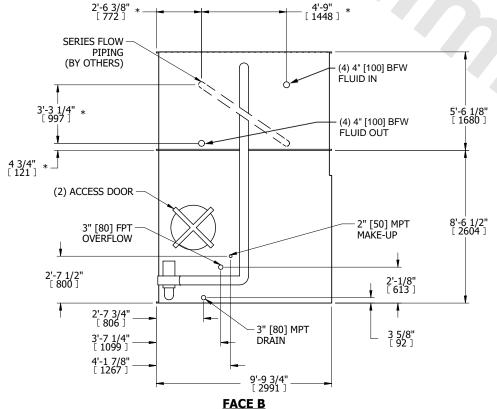
## NOTES:

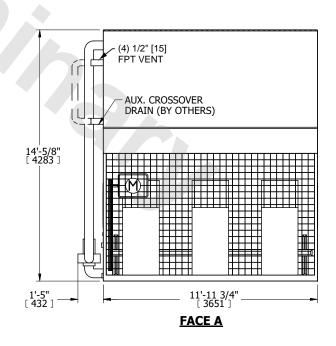
- 1. (M)- FAN MOTOR LOCATION
- 2. MPT DENOTES MALE PIPE THREAD FPT DENOTES FEMALE PIPE THREAD BFW DENOTES BEVELED FOR WELDING
  - GVD DENOTES GROOVED FLG DENOTES FLANGE PE DENOTES PLAIN END
- +UNIT WEIGHT DOES NOT INCLUDE ACCESSORIES (SEE ACCESSORY DRAWINGS)
- 4. 3/4" [19mm] DIA. MOUNTING HOLES. REFER TÓ RECOMMENDED STEEL SUPPORT DRAWING
- 5. DIMENSIONS LISTED AS FOLLOWS: ENGLISH FT IN [METRIC] [mm]
- 6. \* APPROXIMATE DIMENSIONS DO NOT USE FOR PRE-FABRICATION OF CONNECTING PIPING
- 7. HEAVIEST SECTION IS COIL SECTION
- 8. MAKE-UP WATER PRESSURE 20 psi [137 kPa] MIN, 50 psi [344 kPa] MAX
- SERIES FLOW PIPING AND AUX. CROSSOVER
  DRAIN ARE BY OTHERS

FACE C



**FACE D** 





SHIPPING WEIGHT 20270 lbs+ [9195] kg+ OPERATING WEIGHT

28060 lbs+ [12730] kg+

HEAVIEST SECTION WEIGHT 15220 lbs+ [6905] kg+ NO. OF S

NO. OF SHIPPING SECTIONS

DRAWN BY: