UNIT **CLOSED CIRCUIT COOLER** MODEL # NTS eco-ATWB 4-4F12

EVAPCO, INC. Evapeo



DWG. # REV. WB3041208-DRE-ST DATE 9/10/2025 SERIAL #

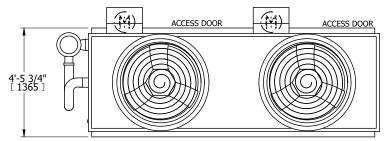
## NOTES:

- 1. (M)- FAN MOTOR LOCATION
- 2. HÉAVIEST SECTION IS UPPER SECTION
- 3. MPT DENOTES MALE PIPE THREAD FPT DENOTES FEMALE PIPE THREAD BFW DENOTES BEVELED FOR WELDING **GVD DENOTES GROOVED** FLG DENOTES FLANGE PE DENOTES PLAIN END
- 4. +UNIT WEIGHT DOES NOT INCLUDE ACCESSORIES (SEE ACCESSORY DRAWINGS)
- 5. MAKE-UP WATER PRESSURE 20 psi MIN [137 kPa], 50 psi MAX [344 kPa]
- 6. \*-APPROXIMATE DIMENSIONS DO NOT USE FOR PRE-FABRICATION OF CONNECTING
- 7. 3/4" [19mm] DIA. MOUNTING HOLES. REFER TO RECOMMENDED STEEL SUPPORT DRAWING.
- 8. DIMENSIONS LISTED AS FOLLOWS:

**ENGLISH FT-IN** METRIC [mm]

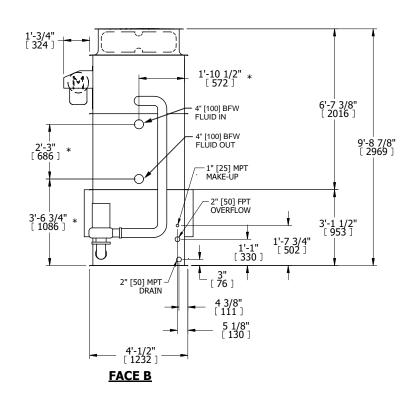
## **FACE C**

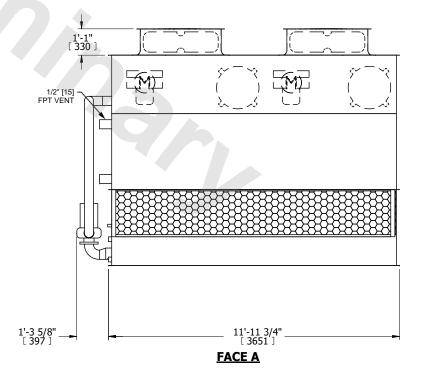
**PLAN VIEW** 



**FACE D** 

**FACE A** 





**SHIPPING** 6840 lbs+ [3105] kg+ WEIGHT

OPERATING WEIGHT

10000 lbs+ [4540] kg+

HEAVIEST SECTION WEIGHT

6020 lbs+ [2735] kg+

NO. OF SHIPPING SECTIONS

DRAWN BY: