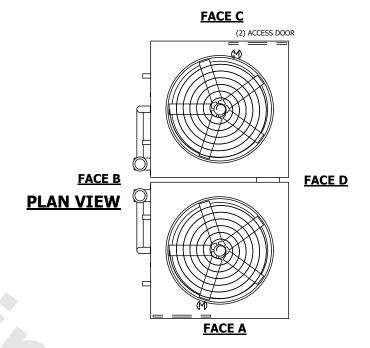
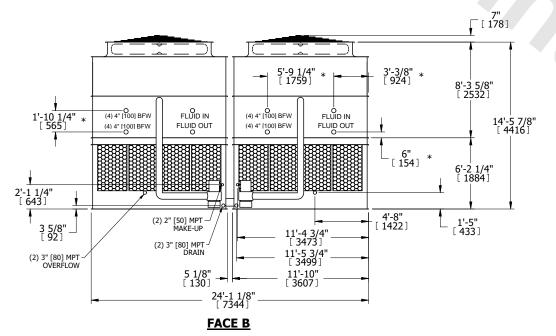
JNIT	CLOSED CIRCUIT COOLER	
MODEL #	eco-ATWB 24-3M12	SCALE NTS
NOTES:		

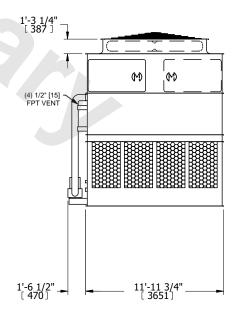


DWG. # REV. WB3241206-DRD-ST DATE 9/17/2025 SERIAL #

- 1. (M)- FAN MOTOR LOCATION
- 2. HEAVIEST SECTION IS UPPER SECTION
- 3. MPT DENOTES MALE PIPE THREAD FPT DENOTES FEMALE PIPE THREAD BFW DENOTES BEVELED FOR WELDING **GVD DENOTES GROOVED** FLG DENOTES FLANGE PE DENOTES PLAIN END
- 4. +UNIT WEIGHT DOES NOT INCLUDE ACCESSORIES (SEE ACCESSORY DRAWINGS)
- 5. MAKE-UP WATER PRESSURE 20 psi MIN [137 kPa], 50 psi MAX [344 kPa]
- 6. \*-APPROXIMATE DIMENSIONS DO NOT USE FOR PRE-FABRICATION OF CONNECTING
- 7. 3/4" [19mm] DIA. MOUNTING HOLES. REFER TO RECOMMENDED STEEL SUPPORT DRAWING.
- 8. DIMENSIONS LISTED AS FOLLOWS: **ENGLISH FT-IN** METRIC [mm]







**FACE A** 

**SHIPPING** WEIGHT

34180 lbs+ [15505] kg+

**OPERATING** WEIGHT

51420 lbs+ [23325] kg+

HEAVIEST SECTION WEIGHT

14380 lbs+ [6525] kg+

NO. OF SHIPPING SECTIONS

DRAWN BY: SLR