UNIT CLOSED CIRCUIT COOLER

MODEL # eco-ATWB 24-3O20 SCALE NTS

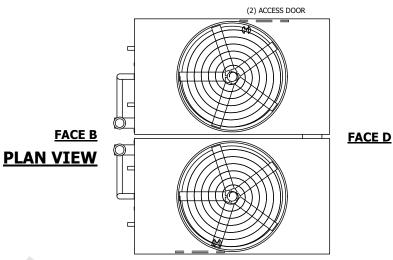
EVAPCO, INC. Evapco

DWG. # WB3242006-DRC-ST REV. SERIAL # DATE 9/16/2025

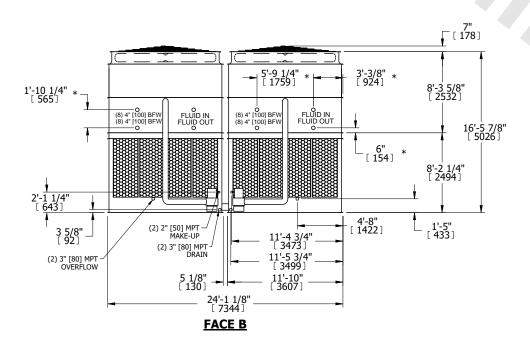
NOTES:

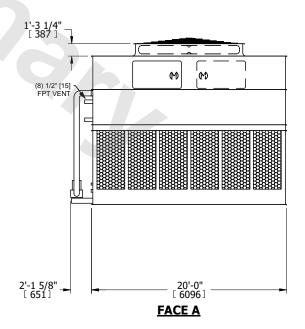
- 1. (M)- FAN MOTOR LOCATION
- 2. HEAVIEST SECTION IS UPPER SECTION
- 3. MPT DENOTES MALE PIPE THREAD
 FPT DENOTES FEMALE PIPE THREAD
 BFW DENOTES BEVELED FOR WELDING
 GVD DENOTES GROOVED
 FLG DENOTES FLANGE
 PE DENOTES PLAIN END
- 4. +UNIT WEIGHT DOES NOT INCLUDE ACCESSORIES (SEE ACCESSORY DRAWINGS)
- 5. MAKE-UP WATER PRESSURE 20 psi MIN [137 kPa], 50 psi MAX [344 kPa]
- 6. *-APPROXIMATE DIMENSIONS DO NOT USE FOR PRE-FABRICATION OF CONNECTING PIPING
- 7. 3/4" [19mm] DIA. MOUNTING HOLES. REFER TO RECOMMENDED STEEL SUPPORT DRAWING.
- 8. DIMENSIONS LISTED AS FOLLOWS: ENGLISH FT-IN METRIC [mm]





FACE A





SHIPPING WEIGHT

54180 lbs+ [24580] kg+

OPERATING WEIGHT

83120 lbs+ [37705] kg+

HEAVIEST SECTION WEIGHT

22580 lbs+ [10245] kg+

NO. OF SHIPPING SECTIONS

DRAWN BY: SLR