UNIT	CLOSED CIRCUIT COOLER	
MODEL #	eco-ATWB 4-3G6-Z	SCALE NTS

EVAPCO, INC. evapco



DWG. # REV. WB3040606-DRE-SF DATE 9/10/2025 SERIAL #

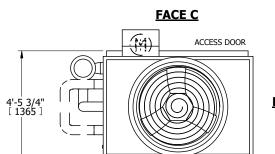
NOTES:

- 1. (M)- FAN MOTOR LOCATION
- 2. HÉAVIEST SECTION IS UPPER SECTION
- 3. MPT DENOTES MALE PIPE THREAD FPT DENOTES FEMALE PIPE THREAD BFW DENOTES BEVELED FOR WELDING **GVD DENOTES GROOVED** FLG DENOTES FLANGE PE DENOTES PLAIN END
- 4. +UNIT WEIGHT DOES NOT INCLUDE ACCESSORIES (SEE ACCESSORY DRAWINGS)
- 5. MAKE-UP WATER PRESSURE 20 psi MIN [137 kPa], 50 psi MAX [344 kPa]
- 6. *-APPROXIMATE DIMENSIONS DO NOT USE FOR PRE-FABRICATION OF CONNECTING
- 7. SERIES FLOW PIPING AND AUX. CROSSOVER DRAIN BY OTHERS.
- 8. 3/4" [19MM] DIA. MOUNTING HOLES. REFER TO RECOMMENDED STEEL SUPPORT DRAWING.
- 9. DIMENSIONS LISTED AS FOLLOWS: **ENGLISH FT-IN** [METRIC] MM



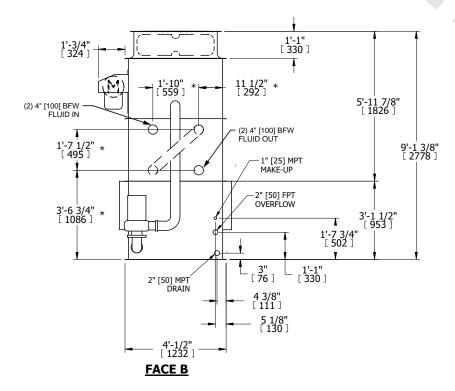
FACE B

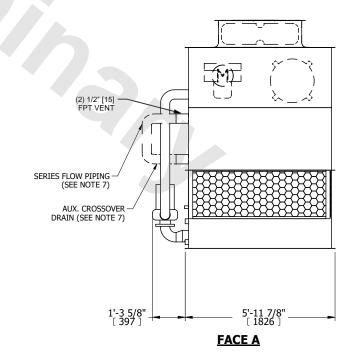
PLAN VIEW



FACE D

FACE A





DRAWN BY: CAF NO. OF SHIPPING SECTIONS **SHIPPING OPERATING** HEAVIEST SECTION 3230 lbs+ [1470] kg+ 4750 lbs+ [2155] kg+ 2720 lbs+ [1235] kg+ WEIGHT WEIGHT WEIGHT