JNIT	CLOSED CIRCUIT COOLER	
MODEL #	eco-ATWB 4-3F12-7	SCALE NTS

EVAPCO, INC. Evapco

DWG. # WB3041206-DRE-SF REV. SERIAL # DATE 9/10/2025

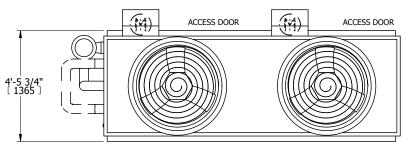
FACE D

NOTES:

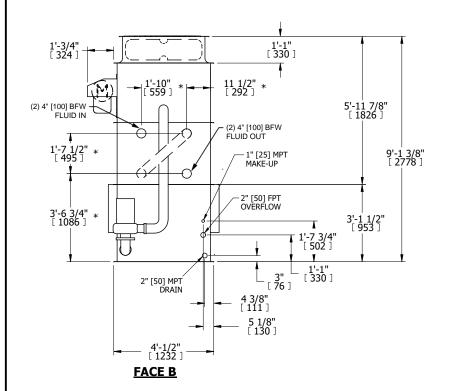
- 1. (M)- FAN MOTOR LOCATION
- 2. HÉAVIEST SECTION IS UPPER SECTION
- 3. MPT DENOTES MALE PIPE THREAD
 FPT DENOTES FEMALE PIPE THREAD
 BFW DENOTES BEVELED FOR WELDING
 GVD DENOTES GROOVED
 FLG DENOTES FLANGE
 PE DENOTES PLAIN END
- 4. +UNIT WEIGHT DOES NOT INCLUDE ACCESSORIES (SEE ACCESSORY DRAWINGS)
- 5. MAKE-UP WATER PRESSURE 20 psi MIN [137 kPa], 50 psi MAX [344 kPa]
- 6. *-APPROXIMATE DIMENSIONS DO NOT USE FOR PRE-FABRICATION OF CONNECTING PIPING
- 7. SERIES FLOW PIPING AND AUX. CROSSOVER DRAIN BY OTHERS.
- 8. 3/4" [19MM] DIA. MOUNTING HOLES. REFER TO RECOMMENDED STEEL SUPPORT DRAWING.
- 9. DIMENSIONS LISTED AS FOLLOWS: ENGLISH FT-IN [METRIC] MM

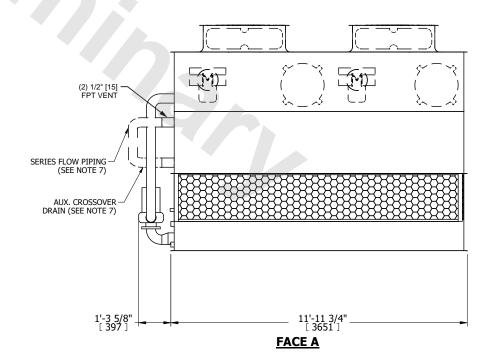
FACE C

FACE B
PLAN VIEW



FACE A





OPERATING WEIGHT

8720 lbs+ [3960] kg+

HEAVIEST SECTION WEIGHT

5000 lbs+ [2270] kg+

NO. OF SHIPPING SECTIONS

DRAWN BY: