UNIT **CLOSED CIRCUIT COOLER** MODEL # NTS eco-ATWB 9-6K9-Z



DWG. # REV. WB3090912-DRC-SF DATE 9/16/2025 SERIAL #

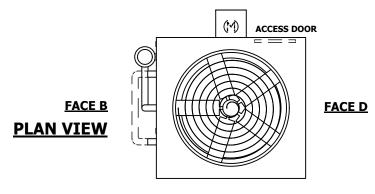
## NOTES:

- 1. (M) FAN MOTOR LOCATION
- 2. HÉAVIEST SECTION IS UPPER SECTION
- 3. MPT DENOTES MALE PIPE THREAD FPT DENOTES FEMALE PIPE THREAD BFW DENOTES BEVELED FOR WELDING **GVD DENOTES GROOVED** FLG DENOTES FLANGE PE DENOTES PLAIN END
- 4. + UNIT WEIGHT DOES NOT INCLUDE ACCESSORIES (SEE SEPARATE DRAWINGS FOR ACCESSORIES)
- 5. MAKE-UP WATER PRESSURE
- 20 psi MIN [137 kPa], 50 psi MAX [344 kPa] 6. \* APPROXIMATE DIMENSIONS DO NOT USE FOR PRE-FABRICATION OF CONNECTING
- 7. SERIES FLOW PIPING AND AUX. CROSSOVER **DRAIN BY OTHERS**
- 8. 3/4" [19MM] DIA. MOUNTING HOLES. REFER TO RECOMMENDED STEEL SUPPORT DRAWING.
- 9. DIMENSIONS LISTED AS FOLLOWS:

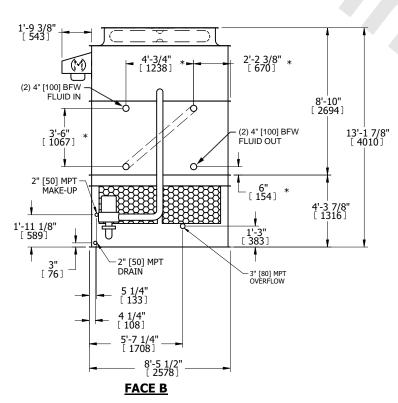
**ENGLISH FT-IN** METRIC [mm]

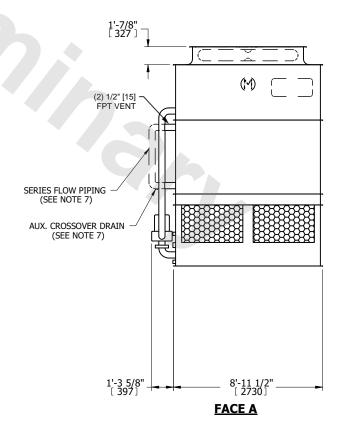
## EVAPCO, INC. evapco

## **FACE C**



## **FACE A**





**SHIPPING** WEIGHT

14670 lbs+ [6655] kg+

OPERATING WEIGHT

19910 lbs+ [9035] kg+

HEAVIEST SECTION WEIGHT

13230 lbs+ [6005] kg+

NO. OF SHIPPING SECTIONS

DRAWN BY: JLG