UNIT	CLOSED CIRCUIT COOLER	
MODEL #	eco-ATWB 17-3.I12-7	SCALE NTS


EVAPCO, INC. evapco

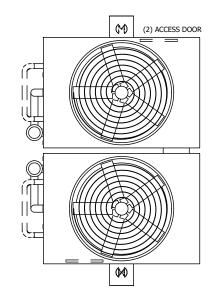
DWG. # REV. WB3171206-DRD-SF DATE 9/12/2025 SERIAL #

FACE D

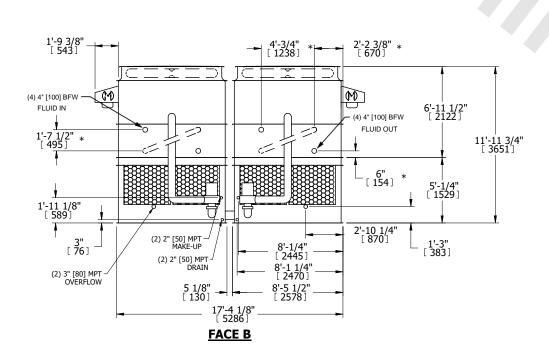
NOTES:

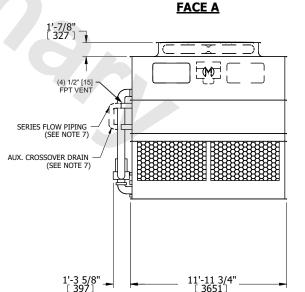
- 1. (M)- FAN MOTOR LOCATION
- 2. HÉAVIEST SECTION IS UPPER SECTION
- 3. MPT DENOTES MALE PIPE THREAD FPT DENOTES FEMALE PIPE THREAD BFW DENOTES BEVELED FOR WELDING **GVD DENOTES GROOVED** FLG DENOTES FLANGE PE DENOTES PLAIN END
- 4. +UNIT WEIGHT DOES NOT INCLUDE ACCESSORIES (SEE ACCESSORY DRAWINGS)
- 5. MAKE-UP WATER PRESSURE
- 20 psi MIN [137 kPa], 50 psi MAX [344 kPa] 6. *-APPROXIMATE DIMENSIONS DO NOT USE FOR PRE-FABRICATION OF CONNECTING
- 7. SERIES FLOW PIPING AND AUX. CROSSOVER DRAIN BY OTHERS.
- 8. 3/4" [19mm] DIA. MOUNTING HOLES. REFER TO RECOMMENDED STEEL SUPPORT DRAWING.
- 9. DIMENSIONS LISTED AS FOLLOWS: **ENGLISH FT-IN** METRIC [mm]





FACE B PLAN VIEW





SHIPPING WEIGHT

24060 lbs+ [10915] kg+

OPERATING WEIGHT

34920 lbs+ [15840] kg+

HEAVIEST SECTION WEIGHT

10160 lbs+ [4610] kg+

NO. OF SHIPPING SECTIONS

FACE A

DRAWN BY: JLG