| JNIT    | CLOSED CIRCUIT COOLER |            |
|---------|-----------------------|------------|
| MODEL # | eco-ATWB 24-3M14-7    | SCALE NITS |

EVAPCO, INC. Evapeo

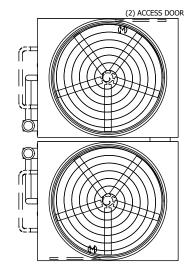
DWG. # WB3241406-DRC-SF REV. SERIAL # DATE 9/16/2025

## NOTES:

- 1. (M)- FAN MOTOR LOCATION
- 2. HEAVIEST SECTION IS UPPER SECTION
- 3. MPT DENOTES MALE PIPE THREAD FPT DENOTES FEMALE PIPE THREAD BFW DENOTES BEVELED FOR WELDING GVD DENOTES GROOVED FLG DENOTES FLANGE PE DENOTES PLAIN END
- 4. +UNIT WEIGHT DOES NOT INCLUDE ACCESSORIES (SEE ACCESSORY DRAWINGS)
- 5. MAKE-UP WATER PRESSURE 20 psi MIN [137 kPa], 50 psi MAX [344 kPa]
- 6. \*-APPROXIMATE DIMENSIONS DO NOT USE FOR PRE-FABRICATION OF CONNECTING PIPING
- 7. SERIES FLOW PIPING AND AUX. CROSSOVER DRAIN BY OTHERS.
- 8. 3/4" [19MM] DIA. MOUNTING HOLES. REFER TO RECOMMENDED STEEL SUPPORT DRAWING.
- 9. DIMENSIONS LISTED AS FOLLOWS: ENGLISH FT-IN METRIC [mm]



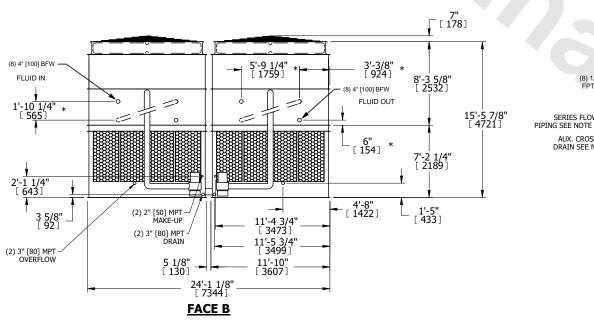
## FACE C

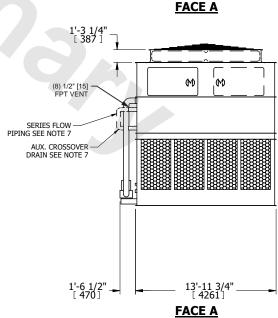


FACE D

DRAWN BY: JLG

## FACE B PLAN VIEW





 
 SHIPPING WEIGHT
 38880 lbs+ [17640] kg+
 OPERATING WEIGHT
 59040 lbs+ [26785] kg+
 HEAVIEST SECTION WEIGHT
 16380 lbs+ [7430] kg+
 NO. OF SHIPPING SECTIONS WEIGHT