INIT	CLOSED CIRCUIT COOLER	
IODEL #	eco-ATWB 10-3I12-Z	SCALE NTS

EVAPCO, INC. Evapeo

DWG. # REV. WB3TM1206-DRC-SF DATE 8/30/2025 SERIAL #

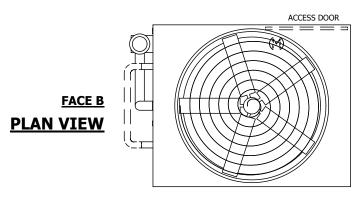
FACE D

NOTES:

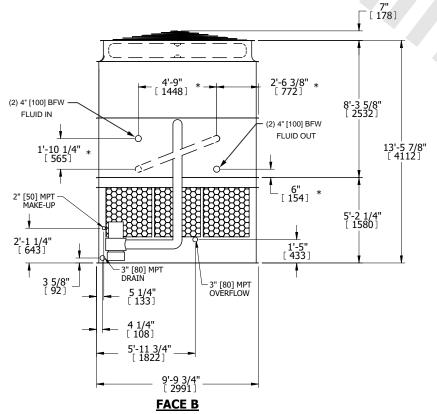
- 1. (M)- FAN MOTOR LOCATION
- 2. HÉAVIEST SECTION IS UPPER SECTION
- 3. MPT DENOTES MALE PIPE THREAD FPT DENOTES FEMALE PIPE THREAD BFW DENOTES BEVELED FOR WELDING **GVD DENOTES GROOVED** FLG DENOTES FLANGE PE DENOTES PLAIN END
- 4. +UNIT WEIGHT DOES NOT INCLUDE ACCESSORIES (SEE ACCESSORY DRAWINGS)
- 5. MAKE-UP WATER PRESSURE 20 psi MIN [137 kPa], 50 psi MAX [344 kPa]
- 6. *-APPROXIMATE DIMENSIONS DO NOT USE FOR PRE-FABRICATION OF CONNECTING
- 7. SERIES FLOW PIPING AND AUX. CROSSOVER DRAIN BY OTHERS.
- 8. 3/4" [19MM] DIA. MOUNTING HOLES. REFER TO RECOMMENDED STEEL SUPPORT DRAWING.
- 9. DIMENSIONS LISTED AS FOLLOWS:

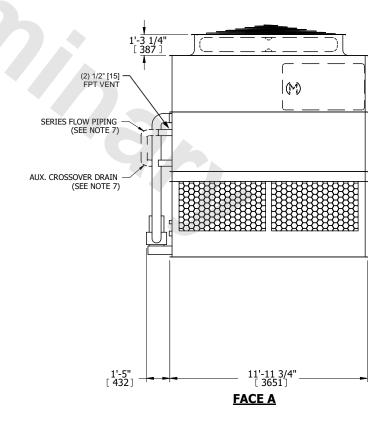
ENGLISH FT-IN METRIC [mm]

FACE C



FACE A





SHIPPING 14590 lbs+ [6620] kg+ WEIGHT

OPERATING WEIGHT

22100 lbs+ [10025] kg+

HEAVIEST SECTION WEIGHT

12040 lbs+ [5465] kg+

NO. OF SHIPPING SECTIONS

DRAWN BY: