UNIT CLOSED CIRCUIT COOLER

MODEL # eco-ATWB 20-6|12-Z SCALE NTS

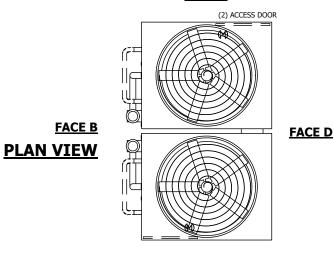
EVAPCO, INC. Evapeo

DWG. # WB36M1212-DRC-SF REV. 
SERIAL # DATE 9/17/2025

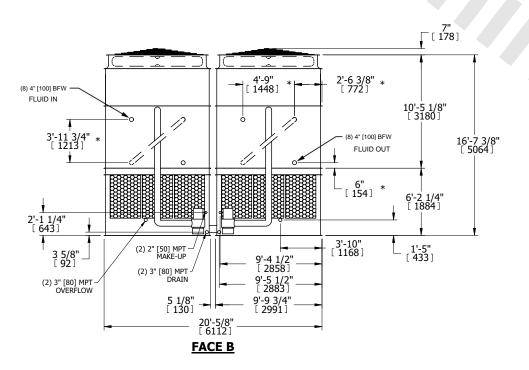
## NOTES:

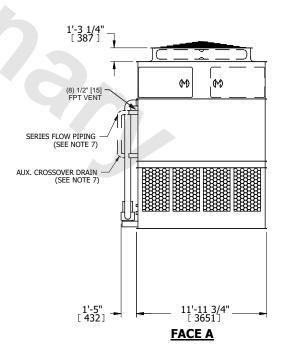
- 1. (M)- FAN MOTOR LOCATION
- 2. HEAVIEST SECTION IS UPPER SECTION
- 3. MPT DENOTES MALE PIPE THREAD FPT DENOTES FEMALE PIPE THREAD BFW DENOTES BEVELED FOR WELDING GVD DENOTES GROOVED FLG DENOTES FLANGE PE DENOTES PLAIN END
- 4. +UNIT WEIGHT DOES NOT INCLUDE ACCESSORIES (SEE ACCESSORY DRAWINGS)
- 5. MAKE-UP WATER PRESSURE 20 psi MIN [137 kPa], 50 psi MAX [344 kPa]
- 6. \*-APPROXIMATE DÍMENSIONS DO NOT ÚSE FOR PRE-FABRICATION OF CONNECTING PIPING
- SERIES FLOW PIPING AND AUX. CROSSOVER DRAIN BY OTHERS.
- 8. 3/4" [19mm] DIA. MOUNTING HOLES. REFER TO RECOMMENDED STEEL SUPPORT DRAWING.
- 9. DIMENSIONS LISTED AS FOLLOWS: ENGLISH FT-IN METRIC [mm]





**FACE A** 





SHIPPING WEIGHT

44600 lbs+ [20235] kg+

OPERATING WEIGHT

63560 lbs+ [28835] kg+

HEAVIEST SECTION WEIGHT

19740 lbs+ [8955] kg+

NO. OF SHIPPING SECTIONS

DRAWN BY: SLR