UNIT **CLOSED CIRCUIT COOLER** MODEL # NTS eco-ATWB 20-3N18-Z

EVAPCO, INC. evapco



DWG. # REV. WB36M1806-DRC-SF DATE 9/15/2025 SERIAL #

NOTES:

1. (M)- FAN MOTOR LOCATION

2. HEAVIEST SECTION IS UPPER SECTION

3. MPT DENOTES MALE PIPE THREAD FPT DENOTES FEMALE PIPE THREAD BFW DENOTES BEVELED FOR WELDING **GVD DENOTES GROOVED** FLG DENOTES FLANGE PE DENOTES PLAIN END

4. +UNIT WEIGHT DOES NOT INCLUDE ACCESSORIES (SEE ACCESSORY DRAWINGS)

5. MAKE-UP WATER PRESSURE 20 psi MIN [137 kPa], 50 psi MAX [344 kPa]

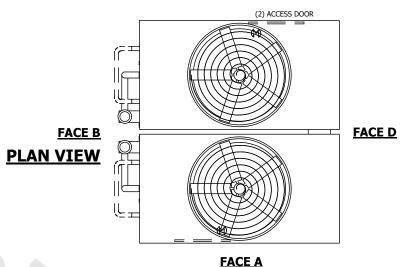
6. *-APPROXIMATE DIMENSIONS DO NOT USE FOR PRE-FABRICATION OF CONNECTING

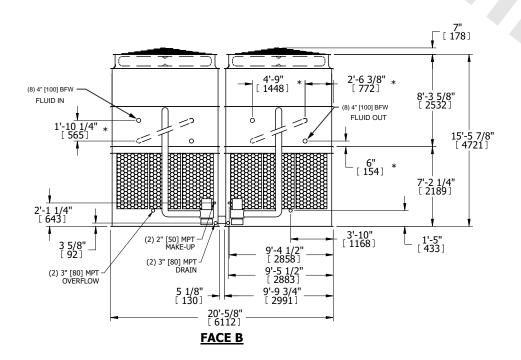
7. SERIES FLOW PIPING AND AUX. CROSSOVER DRAIN BY OTHERS.

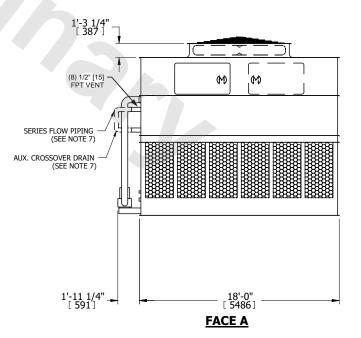
8. 3/4" [19mm] DIA. MOUNTING HOLES. REFER TO RECOMMENDED STEEL SUPPORT DRAWING.

9. DIMENSIONS LISTED AS FOLLOWS: **ENGLISH FT-IN** METRIC [mm]

FACE C







SHIPPING 42740 lbs+ [19390] kg+ WEIGHT

OPERATING WEIGHT

65300 lbs+ [29620] kg+

HEAVIEST SECTION WEIGHT

17700 lbs+ [8030] kg+

NO. OF SHIPPING SECTIONS

DRAWN BY: SLR