UNIT CLOSED CIRCUIT COOLER

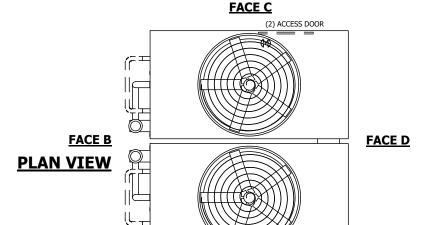
MODEL # eco-ATWB 20-4K18-Z SCALE NTS

EVAPCO, INC. Evapeo

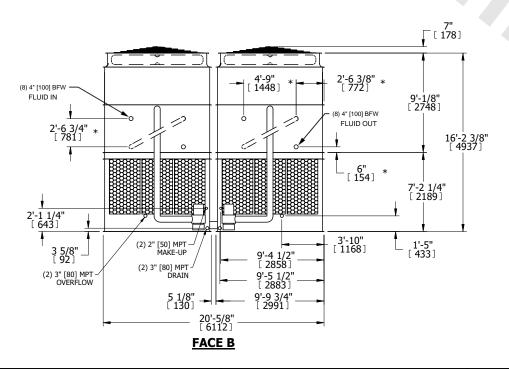
DWG. # WB36M1808-DRC-SF REV. SERIAL # DATE 9/15/2025

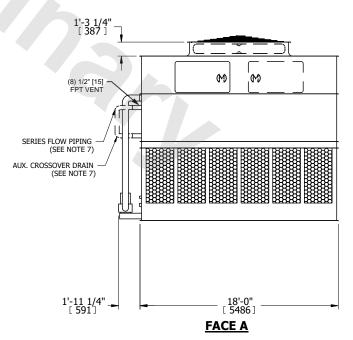
## NOTES:

- 1. (M)- FAN MOTOR LOCATION
- 2. HEAVIEST SECTION IS UPPER SECTION
- 3. MPT DENOTES MALE PIPE THREAD
  FPT DENOTES FEMALE PIPE THREAD
  BFW DENOTES BEVELED FOR WELDING
  GVD DENOTES GROOVED
  FLG DENOTES FLANGE
  PE DENOTES PLAIN END
- 4. +UNIT WEIGHT DOES NOT INCLUDE ACCESSORIES (SEE ACCESSORY DRAWINGS)
- 5. MAKE-UP WATER PRESSURE 20 psi MIN [137 kPa], 50 psi MAX [344 kPa]
- 6. \*-APPROXIMATE DIMENSIONS DO NOT USE FOR PRE-FABRICATION OF CONNECTING PIPING
- SERIES FLOW PIPING AND AUX. CROSSOVER DRAIN BY OTHERS.
- 8. 3/4" [19mm] DIA. MOUNTING HOLES. REFER TO RECOMMENDED STEEL SUPPORT DRAWING.
- 9. DIMENSIONS LISTED AS FOLLOWS: ENGLISH FT-IN METRIC [mm]



## **FACE A**





OPERATING WEIGHT

74540 lbs+ [33815] kg+

HEAVIEST SECTION WEIGHT

21330 lbs+ [9680] kg+

NO. OF SHIPPING SECTIONS

DRAWN BY: SLR