UNIT	COOLING TOWER	
MODEL #	LPT-549	SCALE NTS

EVAPCO, INC. EVapco



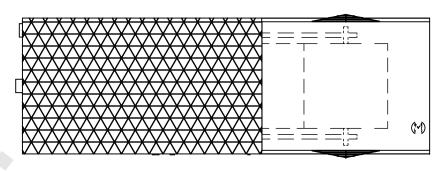
DWG. # REV. TV05092F-DRE-ST DATE 9/8/2025 SERIAL #

## NOTES:

- 1. (M)- FAN MOTOR LOCATION
- 2. MPT DENOTES MALE PIPE THREAD FPT DENOTES FEMALE PIPE THREAD BFW DENOTES BEVELED FOR WELDING **GVD DENOTES GROOVED** FLG DENOTES FLANGE
- 3. + UNIT WEIGHT DOES NOT INCLUDE ACCESSORIES (SEE SEPARATE DRAWINGS FOR ACCESSORIES)
- 4. 3/4" DIA. MOUNTING HOLES. REFER TO RECOMMENDED STEEL SUPPORT DRAWING
- 5. MAKE-UP WATER PRESSURE-20 psi MIN, 50 psi MAX
- 6. DIMENSIONS LISTED AS FOLLOWS: ENGLISH FT-IN [METRIC] [mm]

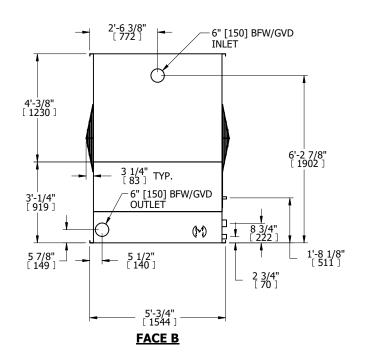
## **FACE C**

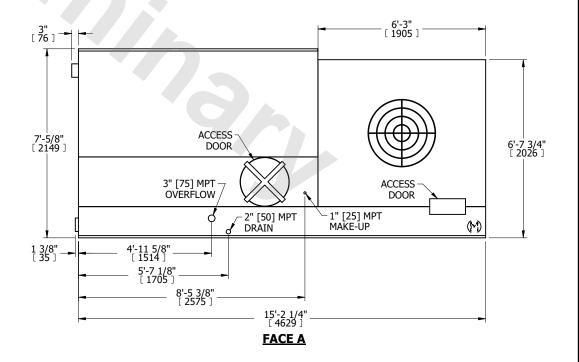
**FACE B PLAN VIEW** 



FACE D

**FACE A** 





DRAWN BY: JLG SHIPPING OPERATING HEAVIEST SECTION NO. OF SHIPPING SECTIONS 3000 lbs+ [1365] kg+ 3000 lbs+ [1365] kg+ 5600 lbs+ [2545] kg+ WEIGHT WEIGHT WEIGHT