UNIT	CONDENSER	
MODEL #	LSC-755E	SCALE NTS

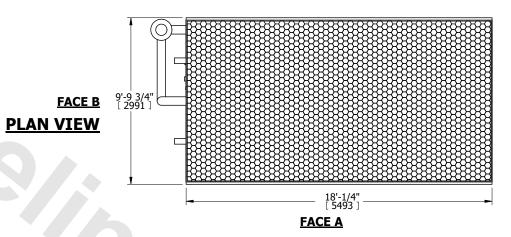
EVAPCO, INC. Evapeo

DWG. # WLETM1812-DRD-ST REV. SERIAL # DATE 8/20/2025

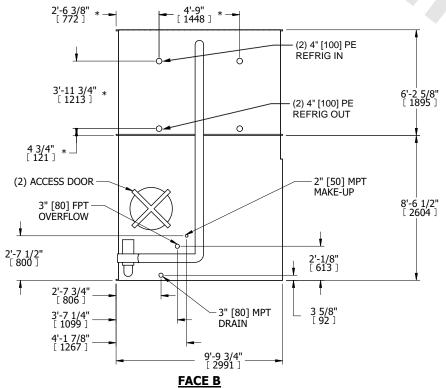
NOTES:

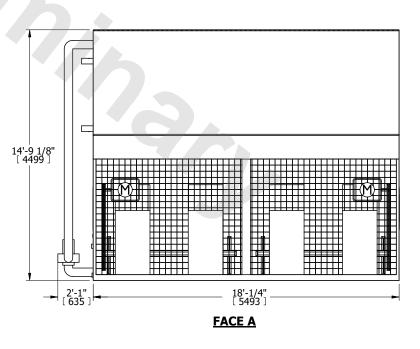
- 1. (M)- FAN MOTOR LOCATION
- 2. HÉAVIEST SECTION IS COIL SECTION
- 3. MPT DENOTES MALE PIPE THREAD FPT DENOTES FEMALE PIPE THREAD BFW DENOTES BEVELED FOR WELDING
 - GVD DENOTES GROOVED FLG DENOTES FLANGE
- PE DENOTES PLAIN END
- 4. +UNIT WEIGHT DOES NOT INCLUDE ACCESSORIES (SEE ACCESSORY DRAWINGS)
- 5. 3/4" [19mm] DIA. MOUNTING HOLES. REFER TO RECOMMENDED STEEL SUPPORT DRAWING
- 6. DIMENSIONS LISTED AS FOLLOWS: ENGLISH FT IN [METRIC] [mm]
- 7. * APPROXIMATE DIMENSIONS DO NOT USE FOR PRE-FABRICATION OF CONNECTING PIPING
- 8. MAKE-UP WATER PRESSURE 20 psi [137 kPa] MIN, 50 psi [344 kPa] MAX

FACE C



FACE D





OPERATING WEIGHT

35160 lbs+ [15950] kg+

HEAVIEST SECTION WEIGHT

19870 lbs+ [9015] kg+

NO. OF SHIPPING SECTIONS

DRAWN BY: