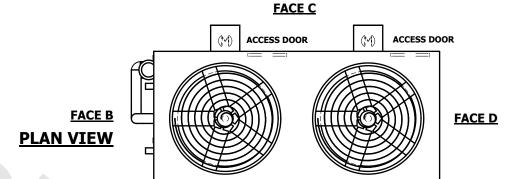
UNIT	CONDENSER		
MODEL #	eco-ATC-497A	SCALE	NTS



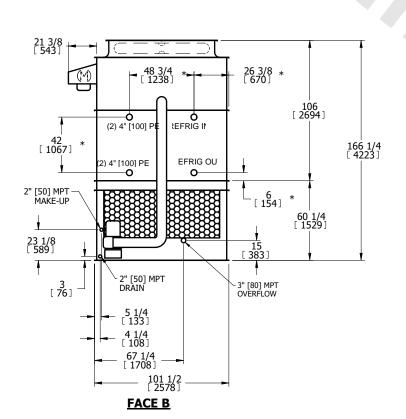
DWG. # WB3091812-DRC-ST REV. SERIAL # DATE 7/23/2025

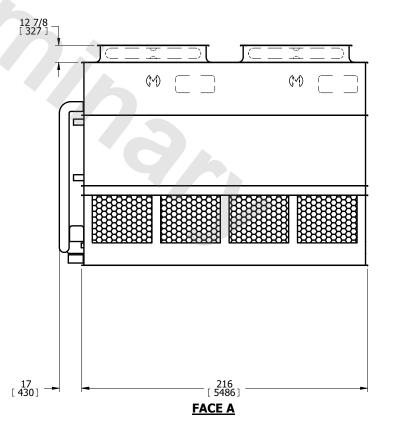
## NOTES:

- 1. (M)- FAN MOTOR LOCATION
- 2. HÉAVIEST SECTION IS UPPER SECTION
- 3. MPT DENOTES MALE PIPE THREAD
  FPT DENOTES FEMALE PIPE THREAD
  BFW DENOTES BEVELED FOR WELDING
  GVD DENOTES GROOVED
  FLG DENOTES FLANGE
  PE DENOTES PLAIN END
- 4. +UNIT WEIGHT DOES NOT INCLUDE ACCESSORIES (SEE ACCESSORY DRAWINGS)
- 5. MAKE-UP WATER PRESSURE 20 psi MIN [137 kPa], 50 psi MAX [344 kPa]
- 6. \*-APPROXIMATE DIMENSIONS DO NOT USE FOR PRE-FABRICATION OF CONNECTING PIPING
- 7. 3/4" [19mm] DIA. MOUNTING HOLES. REFER TO RECOMMENDED STEEL SUPPORT DRAWING.
- 8. DIMENSIONS LISTED AS FOLLOWS: ENGLISH FT-IN METRIC [mm]



FACE A





SHIPPING WEIGHT 27790 lbs+ [12610] kg+ OPERATING WEIGHT

34470 lbs+ [15640] kg+

HEAVIEST SECTION WEIGHT

25000 lbs+ [11340] kg+

NO. OF SHIPPING SECTIONS

DRAWN BY: