UNIT	CONDENSER	
MODEL #	eco-ATC-1217A	SCALE NTS

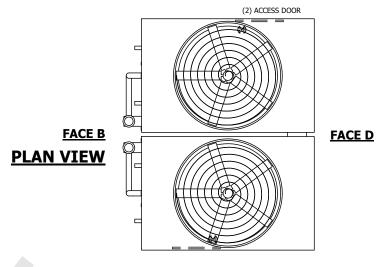
EVAPCO, INC. Evapeo

DWG. # WB3241808-DRC-ST REV. SERIAL # DATE 8/21/2025

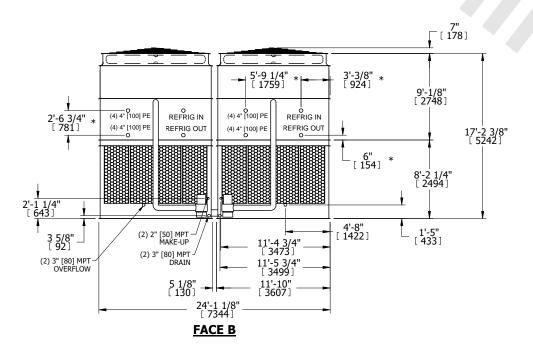
NOTES:

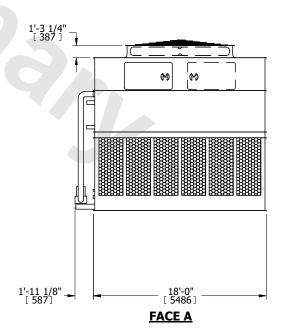
- 1. (M)- FAN MOTOR LOCATION
- 2. HÉAVIEST SECTION IS UPPER SECTION
- 3. MPT DENOTES MALE PIPE THREAD FPT DENOTES FEMALE PIPE THREAD BFW DENOTES BEVELED FOR WELDING GVD DENOTES GROOVED FLG DENOTES FLANGE PE DENOTES PLAIN END
- 4. +UNIT WEIGHT DOES NOT INCLUDE ACCESSORIES (SEE ACCESSORY DRAWINGS)
- 5. MAKE-UP WATER PRESSURE 20 psi MIN [137 kPa], 50 psi MAX [344 kPa]
- 6. *-APPROXIMATE DIMENSIONS DO NOT USE FOR PRE-FABRICATION OF CONNECTING PIPING
- 7. 3/4" [19mm] DIA. MOUNTING HOLES. REFER TO RECOMMENDED STEEL SUPPORT DRAWING.
- 8. DIMENSIONS LISTED AS FOLLOWS: ENGLISH FT-IN METRIC [mm]

FACE C



FACE A





 SHIPPING WEIGHT
 46240 lbs+ [20975] kg+
 OPERATING WEIGHT
 62240 lbs+ [28235] kg+
 HEAVIEST SECTION WEIGHT
 20060 lbs+ [9100] kg+
 NO. OF SHIPPING SECTIONS WEIGHT
 4
 DRAWN BY: SLR