UNIT	CONDENSER	
MODEL #	eco-ATC-1848A	SCALE NTS

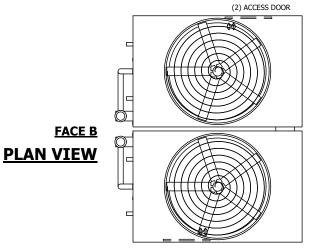
EVAPCO, INC. Evapeo

DWG. # REV. WB3241812-DRC-ST DATE 7/12/2025 SERIAL #

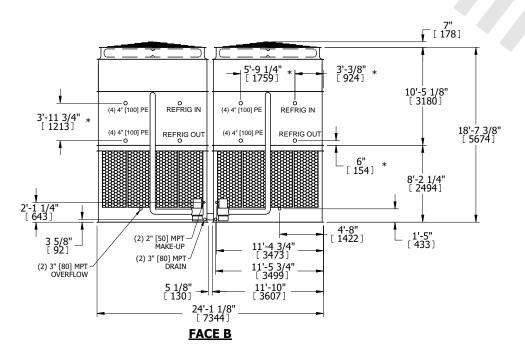
FACE D

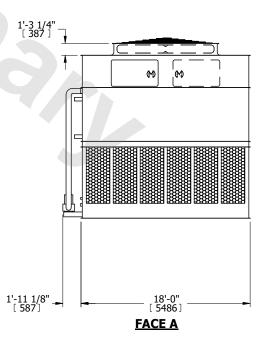
- 1. (M)- FAN MOTOR LOCATION
- 2. HÉAVIEST SECTION IS UPPER SECTION
- 3. MPT DENOTES MALE PIPE THREAD FPT DENOTES FEMALE PIPE THREAD BFW DENOTES BEVELED FOR WELDING **GVD DENOTES GROOVED** FLG DENOTES FLANGE PE DENOTES PLAIN END
- 4. +UNIT WEIGHT DOES NOT INCLUDE ACCESSORIES (SEE ACCESSORY DRAWINGS)
- 5. MAKE-UP WATER PRESSURE 20 psi MIN [137 kPa], 50 psi MAX [344 kPa]
- 6. *-APPROXIMATE DIMENSIONS DO NOT USE FOR PRE-FABRICATION OF CONNECTING
- 7. 3/4" [19mm] DIA. MOUNTING HOLES. REFER TO RECOMMENDED STEEL SUPPORT DRAWING.
- 8. DIMENSIONS LISTED AS FOLLOWS: **ENGLISH FT-IN** METRIC [mm]





FACE A





SHIPPING WEIGHT

77120 lbs+ [34985] kg+

OPERATING WEIGHT

98720 lbs+ [44780] kg+

HEAVIEST SECTION WEIGHT

34640 lbs+ [15715] kg+

NO. OF SHIPPING SECTIONS

DRAWN BY: