CLOSED CIRCUIT COOLER MODEL# ESW4 12-23L12-SP NTS

EVAPCO, INC. Evapeo



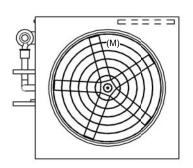
WX412122406P-DRA-ST SERIAL# 8/21/2025

## NOTES:

- 1. (M)- FAN MOTOR LOCATION
- 2. HEAVIEST SECTION IS COIL SECTION
- 3. MPT DENOTES MALE PIPE THREAD FPT DENOTES FEMALE PIPE THREAD BFW DENOTES BEVELED FOR WELDING **GVD DENOTES GROOVED** FLG DENOTES FLANGE
- 4. +UNIT WEIGHT DOES NOT INCLUDE ACCESSORIES (SEE ACCESSORY DRAWINGS)
- 5. 3/4" [19MM] DIA. MOUNTING HOLES. REFER TO RECOMMENDED STEEL SUPPORT DRAWING
- 6. MAKE-UP WATER PRESSURE 20 psi MIN [137 kPa], 50 psi MAX [344 kPa]
- 7. DIMENSIONS LISTED AS FOLLOWS: **ENGLISH FT-IN** [METRIC] [mm]
- 8. \* APPROXIMATE DIMENSIONS DO NOT USE FOR PRE-FABRICATION OF CONNECTING PIPING

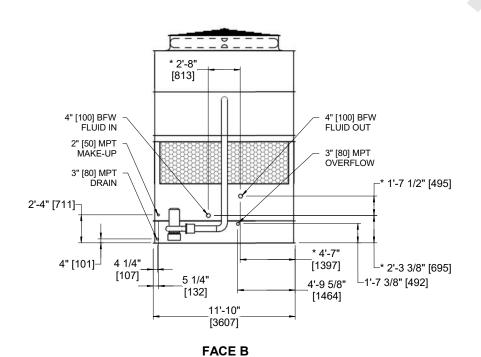
## **FACE C**

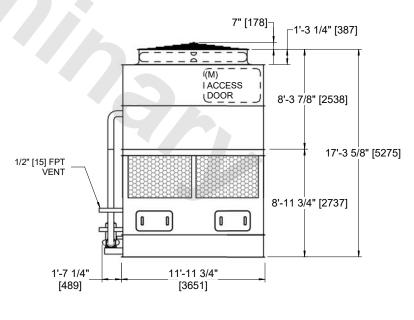
**FACE B PLAN VIEW** 



**FACE D** 

**FACE A** 





**FACE A** 

SHIPPING OPERATING 14770 lbs+ [6700] kg+ 22520 lbs+ [10215] kg+ HEAVIEST SECTION WEIGHT WEIGHT WEIGHT

9650 lbs+ [4380] kg+

NO. OF SHIPPING SECTIONS

DRAWN BY:

**AWT**